


SPECIFICATIONS

Overall Width	23 1/2" (59.7 cm)	
Overall Height	33 7/8" (86.0 cm)	
Overall Depth	23 3/8" (59.4 cm)	
Door Clearance	9 3/8" (23.8 cm) @ 110° 2" (5.1 cm) @ 90° 23 1/4" (59.1) door length	
Overall Capacity	5.5 cu. ft.	
Minimum Cabinet Width	23 3/4" (60.3 cm)	
Minimum Cabinet Depth	24" (61.0 cm)	
Cutout Width	23 3/4" (60.3 cm)	
Cutout Height	34 1/2" (87.6 cm) Min 35" (88.9 cm) Max	
Electrical Requirements	1.2 A	
Voltz/Hertz/Amps	120 V, 60 Hz, 15 or 20 amp circuit	
Shipping Weight	146 lb (66 kg)	

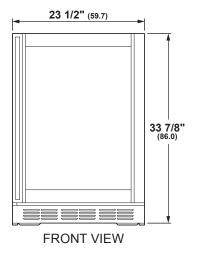
ATTENTION ELECTRICIAN:

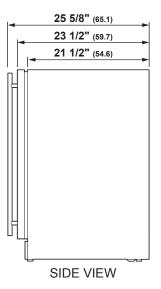
A 115 volt 60Hz., 15 or 20 amp power supply is required. An individual properly grounded branch circuit or circuit breaker is recommended. Install a properly grounded 3-prong electrical receptacle recessed into the back wall.

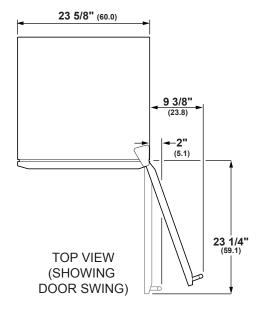
ELEVATE EVERYTHING"



OVERALL DIMENSIONS



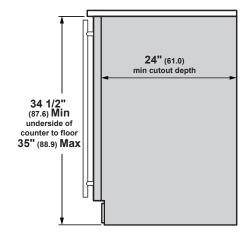




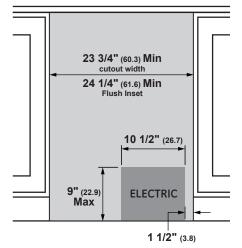
Dimensions in parentheses are in centimeters unless otherwise noted.

Actual product dimension may vary due to manufacturing tolerances.

INSTALLATION

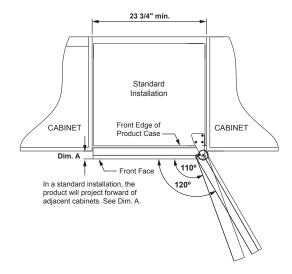


CUTOUT INSTALLATION SIDE VIEW

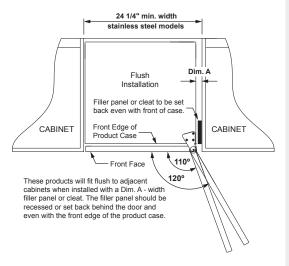


INSTALLATION CUTOUT FRONT VIEW

REFRIGERATION MODULES, TOP VIEW



PRODUCT	DIM. A
ZDW1240, ZDB1240	2"
ZDWR240, ZDBR240	1-3/4"
ZIFS240, ZIF1240	1-5/8"
ZDOD240	1-7/8"
ZIB1240, ZIBS240	2-5/8"



PRODUCT	DIM. A
ZDW1240, ZDB1240	1"
ZDWR240, ZDBR240	1"
ZIB1240, ZIF1240	1"
ZIFS240, ZIBS240	1/4"
ZDOD240	1-1/4"

NOTES

Installation Space This module can be installed beneath a countertop or can be used free-standing.

For a standard installation of Stainless Steel unit: The product must be installed so that the front face will project 1-3/4" forward of adjacent cabinets.

For a flush installation of Stainless Steel unit: Install a 1/2" wide filler strip on the hinge side. The width of the opening must be 24-1/4" wide.

Location Requirements All Monogram Refrigeration Modules may be closed in on the top and sides as long as the front is unobstructed for air circulation and door swing.

- Do not install these products where the temperatures will go below 55°F (13°C) or above 90°F (32°C).
- Do not install where they will be subject to direct sunlight, heat or moisture.
- These products are not designed to be stacked one over the other.

Side-by-Side Installation For a complete refreshment center, install a Monogram Wine Reserve and Beverage Center together.

 Products must operate from separate properly grounded receptacles.

See Installation Instructions for side-by-side information.

ELEVATE EVERYTHING"



FEATURES AND BENEFITS

DIGITAL TOUCH CONTROLS

Provide precise temperature settings for cooling all type of beverages, and a LED display allows easy viewing of temperatures

STORAGE CONVENIENCE

Three removable glass shelves, including a QuickSpace™ shelf, and two full-extension wine racks hold up to 10 wine bottles, as well as 12-ounce cans, quart-size bottles, and two-liter plastic containers

SOFT INTERIOR LED LIGHTING

Automatically illuminates when the door is open, but can be activated by an internal on/off switch

CONVENIENT 24" CONFIGURATION Is fully finished on all sides to allow installation virtually anywhere in the home

FLUSH INSET INSTALLATION CAPABLE Allows near-seamless integration with surrounding cabinetry

REVERSIBLE DOOR SWING Easily reversed to left or right door swing as needed



ZDBR240HBS - beverage center with digital controls



ELEVATE EVERYTHING"

