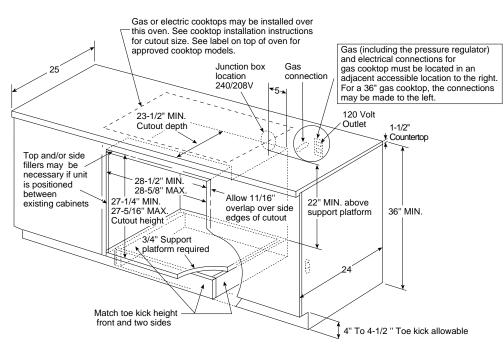


JTP18BD/CD/SD/WD - GE Profile™ 30" Built-In Single Convection Wall Oven

Undercounter Installation (in inches)



Note: Oven is rated for use only under the following cooktops:

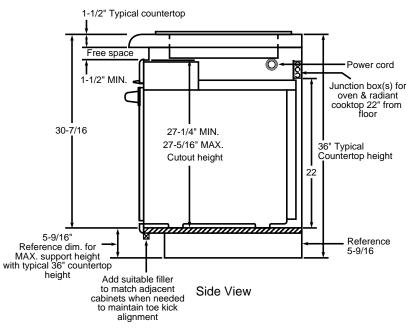
• 30" and 36" standard sealed burner gas cooktops and selected 36" and 30" CleanDesign and Calrod® electric cooktops (excludes JP968/938).

Note: Gas or electric cooktops may be installed over this oven. See cooktop installation instructions for cutout size. See label on back of oven for approved cooktop models.

Installation Information: Before installing, consult installation instructions packed with product for current dimensional data and for alternate installation options.

Specification Created 7/01

Optional Undercounter Installation with 30" CleanDesign or Sealed Burner Gas Cooktop (in inches)



This installation is to achieve minimum gap between bottom of countertop and control panel.

Note: For this installation, the bottom trim **will not** be flush with a typical 4" toe kick.

Note: Cabinets installed adjacent to wall ovens must have an adhesion spec of at least 194° temperature rating.

For answers to your Monogram,® GE Profile™ or

GE appliance questions, visit our website at

GEAppliances.com or call

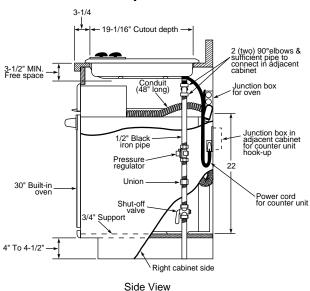
GE Answer Center® service, 800.626.2000.

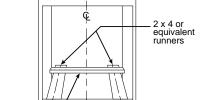




JTP18BD/CD/SD/WD - GE Profile™ 30" Built-In Single Convection Wall Oven

Optional Undercounter Installation with 36" Gas Cooktop (in inches)





21-5/8" over centerline → of cabinet (Must Support 275 LBS.)

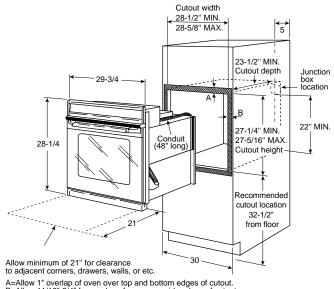
Specification Created 7/01

Suitable

bracing

to support

Single Oven Wall-Mount or Cabinet Installation Dimensions (in inches)



A=Allow 1" overlap of oven over top and bottom edges of cutout. B=Allow 11/16"-3/4" for overlap of oven over side edges of cutout.

KW Rating	
240V	3.6
208V	2.7
Breaker Size	
20 Amps	


Installation Information: Before installing, consult installation instructions packed with product.

For answers to your Monogram,® GE Profile™ or GE appliance questions, visit our website at GEAppliances.com or call GE Answer Center® service, 800.626.2000.





JTP18BD/CD/SD/WD - GE Profile™ 30" Built-In Single Convection Wall Oven



Features and Benefits

- Convection Bake and Convection Roast with Convection Conversion
- TrueTemp™ System
- Extra Large 4.1 cu. ft. Capacity Self-Cleaning Convection Oven with CleanDesign™ Oven and Delay Clean Option
- SmartSet Electronic Oven Controls with Digipad
- 3 Heavy Duty Oven Racks with 7 Embossed Rack Positions and Roasting Rack
- True Frameless Glass Oven Door with Big ClearView™ Window and Halogen Interior Light
- Model JTP18WDWW White on white
- Model JTP18BDBB Black on black
- Model JTP18CDCC Bisque
- Model JTP18SDSS Stainless steel