# MONOGRAM 36" COMMERCIAL-STYLE BOTTOM FREEZER-STANDARD INSTALLATION



(RIGHT-HAND DOOR SWING)

#### ZIC363NBVRH





Panels and handles are sold separately.

#### STANDARD INSTALLATION KIT CAPABILITIES

You can replace a 35-1/2" or 36" wide single-installed product with a 36" bottom freezer product and replace two 35-1/2" or 36" dual-installed products with two 36" bottom freezer products, all with no cabinet or electrical modifications, Standard Single-Install Kit ZKW36V or Standard Dual-Install Kit ZKW72V

#### 6-TEMPERATURE SETTING CONVERTIBLE DRAWER

The convertible drawer with 6 temperature settings allows you to choose temperatures best suited for storing cold drinks, meat, snacks, ice cream, produce or frozen items

### STATEMENT AND MINIMALIST COLLECTION REFRIGERATOR HANDLES (SOLD SEPARATELY)

Designed to enhance choice and customization, Statement and Minimalist Collection refrigerators do not come with handles, these must be chosen separately and ordered through a Monogram representative

### PANEL-READY EXTERIOR WITH SIX-WAY ADJUSTABILITY

Statement and Minimalist Collection refrigerators accept stainless steel panels & custom cabinet panels. Stainless steel panel kits are ordered separately. Custom panels are ordered directly from your cabinetmaker

#### LED LIGHTING INSIDE REFRIGERATOR

Ramp-up LED interior lighting provides exceptional illumination throughout the fresh food compartment, accentuating the sophisticated interior and allowing you to easily see food in the refrigerator

#### WIFI-CONNECTED REFRIGERATOR

The WiFi refrigerator allows you to wirelessly control refrigerator settings from your smartphone, using an available app

#### ACCURATE, ELECTRONIC TOUCH CONTROLS

Upfront, electronic touch controls make it easy to adjust climate settings to create ideal food storage conditions

#### REFRIGERATOR WITH SOFT-CLOSE DRAWERS

The innovative sliding mechanism helps the drawers close gently and completely

## HUMIDITY-CONTROLLED VEGETABLE AND FRUIT DRAWER

Enjoy additional storage flexibility settings that help to preserve food freshness

#### FACTORY-INSTALLED ICE MAKER

The water filtration system in the factory-installed ice maker supplies you with clean, fresh-tasting ice

#### SABBATH MODE REFRIGERATOR

This refrigerator with Sabbath mode is designed to disable functions in accordance with Sabbath-observing practices





Panels and handles are sold separately.

#### **SPECIFICATIONS**

Overall Width	35 3/4" (90.8 cm)
Overall Height	83 7/8" (213 cm)
Overall Depth	24 3/4" (62.9 cm)
Door Clearance	see TOP VIEW **Dim A

#### STANDARD INSTALLATION

Cutout Width*	35 1/2" (90.1 cm)
Cutout Height**	84" (213.4 cm)
Cutout Depth***	24" (60.9 cm)
Net Weight (approx)	550 lbs (250 kg)

<sup>\*</sup>Note: Single Product Width at standard/Standard Built In Trim collar is 37" (94.0 cm) and Dual-Install Product Width at standard/Standard Built In Trim collar is 72 15/16" (185.3 cm)

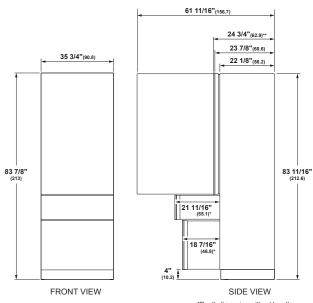
#### ATTENTION ELECTRICIAN:

A 115 volt 60Hz., 15 or 20 amp power supply is required. An individual properly grounded branch circuit or circuit breaker is recommended. For multiple unit installation, each unit requires separate individually properly grounded circuit or breaker and separate properly grounded 3-prong electrical receptacle recessed.

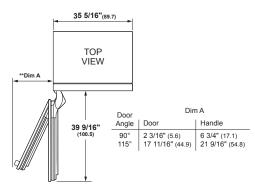
#### AWARNING:

When installing appliance, you must use and follow the product installation instructions. These can be found with unit or on web at monogram.com.

#### **OVERALL DIMENSIONS**



\*Depth dimension without handle Statement handle adds 2 9/16" depth Minimalist handle adds 2 1/8" depth. \*\*Includes 3/4" door panel



\*\*Dimensions based on Statement Handle height of 2 9/16" (6.5) and a hand clearance of 2" (5.1).

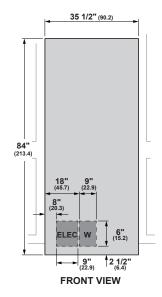
Dimensions in parentheses are in centimeters unless otherwise noted. Actual product dimensions may vary due to manufacturing tolerances.

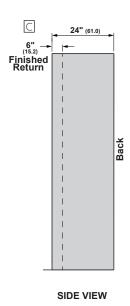
<sup>\*\*</sup>Note: Product Height at standard/Standard Built In Trim collar is 84.5" (214.6 cm)

\*\*\*Note: Product Depth from back wall to handle is 28 15/16" (73.5 cm)

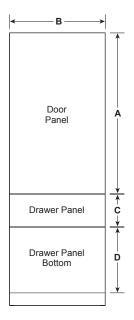


#### SINGLE INSTALLATION





#### FLUSH 3/4" PANEL DIMENSIONS SINGLE INSTALLATION



#### PANEL DIMENSIONS

Α	В	С	D
49 3/8"	35 3/4"	9 11/16"	20 9/16"

#### STANDARD INSTALLATION

#### **HELPFUL TIPS**

- A minimum 6" (15.2) finished return matching cabinet exterior recommended on interior on all sides and top at front of opening
  - ZKW36V single install retrofit/standard installation
  - Trimmed refrigerators are designed to be customized with decorative panels. Field-installed 3/4" custom door panels are required.
  - Trim Kit Details:
     36" Trim Kit for 24" deep cabinets ZKW36V
     72" Trim Kit for 24" deep cabinets ZKW72V
- Maximum total panel weight:
   Fresh Food Door 39.2 lbs.
   Convertible Drawer 7.6 lbs.
   Freezer Drawer 17.2 lbs.
   Note: For panels constructed with rails and stiles (5-panel), the rails and stiles must be a minimum of 2" (5.08cm) wide.
- For Custom Panels: Use templates provided with units to pre-drill holes for mounting panel brackets (provided with unit). Adjustment screws and instructions also provided with units.
- Custom Panels require a custom handle from cabinetmaker or the ZKPN Handle Mounting Kit, which is required when using Statement or Minimalist handles (sold separately). Panel routing is required to use ZKPN kit; see ZKPN kit installation instructions for details.
- Stainless steel handle and panel options:
   ZK3SN364VRH: Right-hand Single Door Bottom Freezer Stainless Steel door panel kit
   ZKSB3H3CVSS: Minimalist handle kit
   ZKSB3H3PVSS: Statement handle kit
- GE SmartConnect<sup>™</sup> Refrigerator Tubing Kits: The only Monogram-approved plastic tubing is supplied in the SmartConnect Refrigerator Tubing kits. WX08X10006: Water Line 8' (2.5m) WX08X10015: Water Line 15' (4.6m) WX08X10025: Water Line 25' (7.6m)

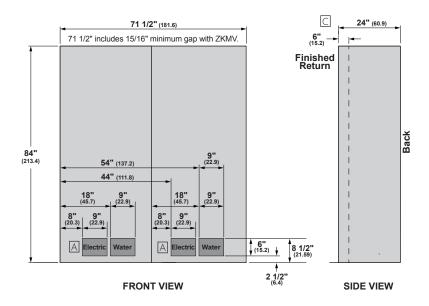
#### **MARNING:**

When installing appliance, you must use and follow the product installation instructions. These can be found with unit or on web at monogram.com.

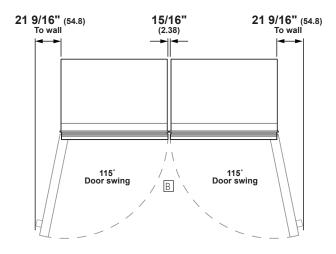


#### **DUAL INSTALLATION**

36" INTEGRATED BOTTOM FREEZER (LEFT-HAND DOOR SWING), ZIC363NBVLH 36" INTEGRATED BOTTOM FREEZER (RIGHT-HAND DOOR SWING), ZIC363NBVRH



#### **DUAL PRODUCT CLEARANCES**



\*\*Dimensions based on Statement Handle height of 2 9/16" (6.5) and a hand clearance of 2" (5.1).

# STANDARD INSTALLATION HELPFUL TIPS

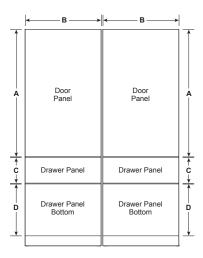
- A separate 115V, 60Hz, 15- or 20-amp power supply is recommended for each product.
- B Cutout based on installation of two products with a left-andright-hand door swing.
- A minimum 6" (15.2) finished return matching cabinet exterior recommended on interior on all sides and top at front of opening.

ZKMV Unification kit is required for all dual installations with this product.



#### FLUSH 3/4" PANEL DIMENSIONS DUAL INSTALLATION

36" BOTTOM FREEZER (LEFT-HAND DOOR SWING), ZIC363NBVLH 36" BOTTOM FREEZER (RIGHT-HANDDOOR SWING), ZIC363NBVRH



#### PANEL DIMENSIONS

Α	В	С	D
49 3/8"	35 13/16"	9 11/16"	20 9/16"

# STANDARD INSTALLATION HELPFUL TIPS

- Trimmed refrigerators are designed to be customized with decorative panels.
   Field-installed 3/4" custom door panels are required.
- Maximum total panel weight:
   Fresh Food Door 39.2 lbs.
   Convertible Drawer 7.6 lbs.
   Freezer Drawer 17.2 lbs.
   Note: For panels constructed with rails and stiles (5-panel), the rails and stiles must be a minimum of 2" (5.08cm) wide.
- For Custom Panels: Use templates provided with units to pre-drill holes for mounting panel brackets (provided with unit). Adjustment screws and instructions also provided with units.
- Custom Panels require a custom handle from cabinetmaker or the ZKPN Handle Mounting Kit, which is required when using Statement or Minimalist handles (sold separately). Panel routing is required to use ZKPN kit; see ZKPN kit installation instructions for details.
- Stainless steel handle and panel options: ZK3SN364VRH: Right-hand single door bottom freezer stainless steel door panel kit ZK3SN369VLH: Left-hand single door bottom freezer stainless steel door panel kit ZKSB3H3CVSS: Minimalist handle kit ZKSB3H3PVSS: Statement handle kit
- Dual installation accessory kits: ZKW72V: Standard Dual-Install Kit ZKK72R: 72" stainless full-width toekick ZKMV: Integrated bottom-freezer unification heater kit