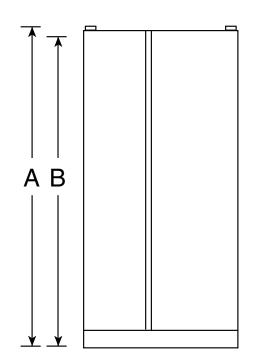
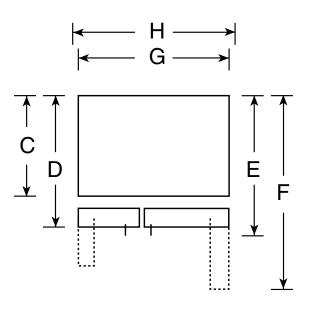
GSHS6HGD

GE® ENERGY STAR® 25.9 Cu. Ft. Side-By-Side Refrigerator

Dimensions and Installation Information (in inches)

Overall Dimensions	Height to top of hinge (in.) A	69-1/2
	Height to top of case (in.) B	69
	Case depth without door (in.) C	28
	Case depth less door handle (in.) D	32-1/4
	Case depth with door handle (in.) E	34-3/4
	Depth with fresh food door open 90° (in.) F	50
	Width (in.) G	35-3/4
	Width with door open 90° inc. door handle (in.) H	43-3/4
Air	Each side (in.)	1/8
	Top (in.)	1
	Back (in.)	2





For answers to your Monogram,® GE Profile™ or GE® appliance questions, visit our website at geappliances.com or call GE Answer Center® service, 800.626.2000.





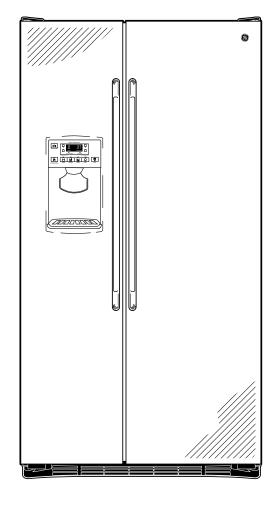




GSHS6HGD GE® ENERGY STAR® 25.9 Cu. Ft. Side-By-Side Refrigerator

Features and Benefits

- Integrated shelf support system Provides strong, flexible support
- Adjustable slide-out, spillproof glass shelves Raised edges help contain spills, holding up to 12 ounces of liquid, to make cleanup quick and easy
- Adjustable-humidity drawers Controls helps food stay fresh
- Adjustable gallon door bins Offers ideal space for storing gallon containers in the door
- Arctica icemaker A special access door puts ice within reach
- Advanced filtration Removes trace pharmaceuticals from water and ice* and uses replacement filter MWF
 - (*Removes ibuprofen, atenolol, fluoxetine, progesterone and trimethoprim. These pharmaceuticals are not necessarily in all users' water)
- Model GSHS6HGDSS Stainless Steel









As an ENERGY STAR® partner, GE has determined that this product meets the ENERGY STAR guidelines for energy efficiency.