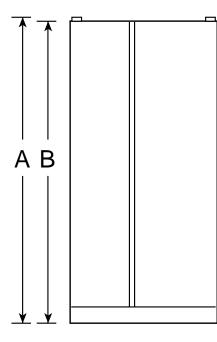
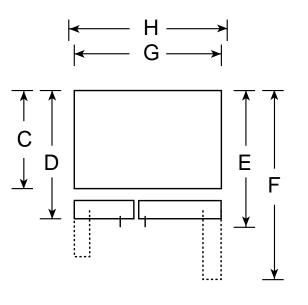


GSS25KGP – **GE 24.9 Cu. Ft. Side-By-Side Refrigerator with Dispenser**

Dimensions (in inches)





Overall Dimensions	Height to top of hinge (in.) A	69-3/4
	Height to top of case (in.) B	68-3/4
	Case depth without door (in.) ${f C}^{ m t}$	28
	Case depth less door handle (in.) \mathbf{D}^{\dagger}	31-1/4
	Case depth with door handle (in.) ${f E}^t$	33-9/16
	Depth with fresh food door open 90° (in.) F †	49-3/8
	Width (in.) G	35-3/4
	Width with door open 90° less door handle (in.) H	35-3/4
Air Clearances	Each side (in.)	1/8
	Top (in.)	1
	Back (in.)	1

†Water hook-up fits in back air clearance when calculating installation depth. If installed against a wall, allow clearance of 14-3/16" on freezer side to remove bin.

Clearance required to remove fresh food full-size pan without disassembling is 18-15/16".

Allow additional space for any necessary leveling adjustments.





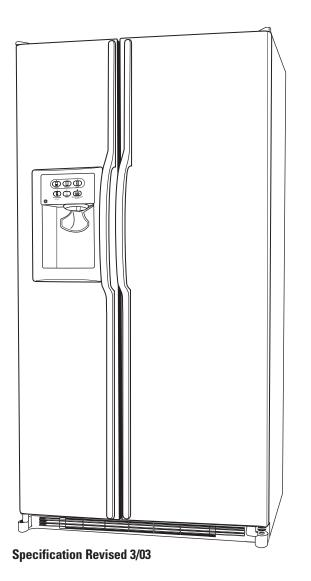
Listed by Underwriters Laboratories



For answers to your Monogram,[®] GE Profile[™] or GE appliance questions, visit our website at GEAppliances.com or call GE Answer Center[®] service, 800.626.2000.



GSS25KGP – **GE 24.9 Cu. Ft. Side-By-Side Refrigerator with Dispenser**



Features and Benefits

- Upfront Electronic Touch Temperature Controls Extremely precise and easy to set.
- Adjustable Slide-Out, Spill Proof Glass Shelves Shelves slide out, and spills stay put.
- Tall LightTouch! Dispenser Provides chilled water, cubed ice or crushed ice at the slightest touch.
- GE SmartWater[™] Plus Filtration System Delivers clean, great-tasting water and ice through the LightTouch! Dispenser with indicator light.
- Child Lock Keeps the LightTouch! water/ice dispenser off limits to little hands.
- Adjustable Humidity Vegetable/Fruit Crisper Provides the idea storage environment for fruits and vegetables.
- Adjustable Temperature Deli Pan Keeps meats and cheeses fresher, longer.
- Model GSS25KGPWW White on white
- Model GSS25KGPCC Bisque on bisque
- Model GSS25KGPBB Black on black