# About the GE IMWF Water Filter Cartridge

#### Chlorine taste and odor

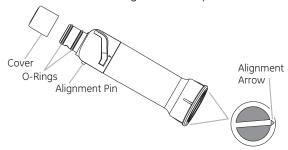
### Water Filter Cartridge

The water filter cartridge is located on the right hand side of the ice machine Controls.

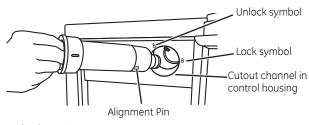
The filter cartridge should be replaced every six months when the replacement indicator light turns on or sooner if the flow of water to the ice machine decreases.

## Installing the filter Cartridge

- 1. Remove the water filter from the carton box.
- 2. Remove the cover from the water filter. Be sure the O-rings are still in place after the cover is removed.




- 3. Locate the water filter compartment on the right-hand side of the ice machine controls.
- 4. Align the alignment pin on the side of the filter with the cutout channel in the control housing and insert filter.



5. Turn filter clockwise until it locks into the housing.

NOTE: If the filter is not correctly locked into place, the ice machine will not produce ice.



If you have questions or to order additional filter cartridges, visit our Website at gewaterfilters.com, or call 1.800.626.2002. Customers in Canada should consult the yellow pages for the nearest Mabe Canada Service Center.

**ACAUTION:** To reduce the risk associated with property damage due to water leakage, read and follow instructions before installation and use of this system. Installation and use MUST comply with all state and local plumbing codes.

**ANNING:** To reduce the risk associated with choking, do not allow children under 3 years of age to have access to small parts during the installation of this product.

For the maximum benefit of your filtration system, GE recommends the use of GE branded filters only. Using GE branded filters in GE and Hotpoint® refrigerators provides optimal performance and reliability. GE filters meet industry NSF standards for safety and quality that are important for products that are filtering your water. GE has not qualified non-GE branded filters for use in GE and Hotpoint refrigerators and there is no assurance that non-GE branded filters meet GE's standards for quality, performance, and reliability. Defects in non-GE filters, and any damage resulting specifically therefrom, are not covered under product warranty.

# Performance Data Sheet SmartWater Filtration System - GE® IMWF Cartridge

This system has been tested and certified with filter model IMWF according to NSF/ANSI Standards 42 for reduction of the substances listed below. The concentration of the indicated substances in water entering the system was reduced to a concentration less than or equal to the permissible limit for water leaving the system, as specified in NSF/ANSI Standards 42. (Safety factors built in for unmetered usage). The contaminants or other substances removed or reduced by this water treatment system are not necessary in your water.

#### Standard No. 42: Aesthetic effects

|                       | Influent Challenge    | Effluent  |           | % Reduction |         | Min. Required |  |
|-----------------------|-----------------------|-----------|-----------|-------------|---------|---------------|--|
| Parameter             | Concentration         | Average   | Maximum   | Average     | Maximum | Reduction     |  |
| Chlorine Taste & Odor | 2.0 mg/L <u>+</u> 10% | 0.06 mg/L | 0.10 mg/L | 97%         | 95.1%   | ≥ 50%         |  |

<sup>\*</sup> Tested using a pressure of 60 psig; pH of 7.5  $\pm$  0.5; temp. of 68°  $\pm$  5°F (20°  $\pm$  3°C)

#### **Application Guidelines/Water Supply Parameters**

| Service Flow 0.5 gpm (1.7 Lpm) |               | Water Pressure |                   | 30-120 psi (207-827 kPa) |  |
|--------------------------------|---------------|----------------|-------------------|--------------------------|--|
| Water Supply                   | Potable Water | •              | Water Temperature | 33°F-100°F (10.6°C-38°C) |  |

### General Installation/Operation/Maintenance Requirements

- Replace cartridge every six months when the replacement indicator light turns on or sooner if the flow of water to the ice machine decreases.
- Protect from freezing by removing filter cartridge when temperatures are expected to drop below 40°F (4.4°C). Do not install systems in areas where ambient temperatures may go above 100°F or below 40°F. Do not install on a hot water supply.

### **Special Notices**

- Installation instructions are included with the product when shipped.
- Do not use with water that is microbiologically unsafe or of unknown quality without adequate disinfection before or after the system. Systems certified for cyst reduction may be used on disinfected water that may contain filterable cysts.
- Check for compliance with the applicable state and local laws and regulations.
- Note that while the testing was performed under standard laboratory conditions, actual performance may vary. Systems must be installed and operated in accordance with manufacturer's recommended procedures and guidelines.
- Installation and use MUST comply with all state and local plumbing codes. Do not install if water pressure exceeds 120 psi. If your water pressure exceeds 80 psi (552 kPa), you should install a pressure-limiting valve. Contact a plumbing professional if you are uncertain how to check your water pressure.
- Do not install where water hammer conditions may occur. If water hammer conditions exist you must install a water hammer arrester. Contact a plumbing professional if you are uncertain how to check for this condition.
- When a backflow prevention device is installed on a water system, a device for controlling pressure due to thermal expansion must be installed.

Tested and Certified by NSF International against ANSI/NSF Standard 42 in model GE IMWF for the reduction of:

Standard No. 42: Aesthetic Effects

Chemical Unit Chlorine Taste and Odor





# IMWF Water Filter Cartridge Limited Warranty.



Contact us at www.gewaterfilters.com or call 800.444.1845

Staple your receipt here.
Proof of the original
purchase date is needed
to obtain service under
the warranty.

| For the Period of:  | We Will Replace, at No Charge to You:  |
|---|--|
| <b>Thirty Days</b><br>From the date of the<br>original purchase | Any part of the water filter cartridge which fails due to a defect in materials or workmanship. during this limited thirty-day warranty. |

#### What is Not Covered:

- Service trips to your home to teach you how to use the product.
- Improper installation.
- Failure of the product if it is abused, misused, or used for other than the intended purpose or used commercially.
- Replacement of house fuses or resetting of circuit breakers.
- Replacement of the water filter cartridge due to water pressure that is outside the specified operating range or due to excessive sediment in the water supply.
- Damage to the product caused by accident, fire, floods or acts of God.
- Incidental or consequential damage caused by possible defects with this appliance.

This warranty is extended to the original purchaser and any succeeding owner for products purchased for home or office use within the USA. In Alaska, the warranty excludes the cost of shipping or service to your home or office.

Some states do not allow the exclusion or limitation of incidental or consequential damages. This warranty gives you specific legal rights, and you may also have other rights, which vary from state to state. To know what your legal rights are, consult your local or state consumer affairs office or your state's Attorney General.

For Purchases Made In Iowa: This form must be signed and dated by the buyer and seller prior to the consummation of this sale.

This form should be retained on file by the seller for a minimum of two years.

| BUYER:    |       |      | SELLER:   |       |      |
|-----------|-------|------|-----------|-------|------|
| Name      |       |      | Name      |       |      |
| Address   |       |      | Address   |       |      |
| City      | State | Zip  | City      | State | Zip  |
| Signature |       | Date | Signature |       | Date |

If your GE part fails because of a manufacturing defect within thirty days from the date of original purchase for use, we will give you a new or, at our option, a rebuilt part without charge. Contact GE at 1-800-444-1845 to return the defective part. You will need a copy of the "proof of purchase" for the part. If the part is defective and shows no signs of abuse, it will be exchanged. The warranty does not cover the failure of parts which are damaged while in your possession, are abused, or have been installed improperly. It does not cover the cost of returning the part to the supplier from whom it was purchased nor does it cover the cost of labor to remove or install it to diagnose the fault. It does not cover parts used in products in commercial use except in the case of air conditioning equipment. In no event shall GE be liable for consequential damages. Warrantor: General Electric Company.

EXCLUSION OF IMPLIED WARRANTIES: Your sole and exclusive remedy is part exchange as provided in this Limited Warranty. Any implied warranties, including the implied warranties of merchantability or fitness for a particular purpose, are limited to six months or the shortest period allowed by law.

