JDS28DF

GE Appliances 30" Drop-In Electric Range with Standard Clean Oven

DIMENSIONS AND INSTALLATION INFORMATION (IN INCHES)

JUNCTION BOX LOCATION: Electric drop-ins are not approved for installation with a plug and receptacle. This range is supplied with a flexible conduit and must be hard wired to a junction box. See shaded area in drawing for location of junction box. Refer to installation instructions for more information.

IMPORTANT: 30" DROP-IN RANGES ARE DESIGNED TO HANG FROM THE COUNTERTOP. IT DOES NOT REST ON THE FLOOR. FOR INSTALLATION ALTERNATIVES, REFER TO INSTALLATION INSTRUCTIONS.

NOTE: This appliance has been approved for 0" spacing to adjacent surfaces above the cooktop. However, a 6" minimum spacing to surfaces less than 15" above the cooktop and adjacent cabinet is recommended to reduce exposure to steam, grease splatter and heat.

OPTIONAL KITS FOR DROP-IN ELECTRIC RANGES: (Available At Additional Cost)

ACCESSORY BACKGUARDS:

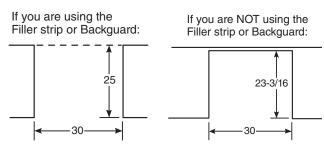
(Attaches to the back of range as a backguard when unit is installed in 30" free-standing cutout) JXS32SS (Stainless) - 4" High JXS32BB (Black) - 4" High

REAR FILLER STRIP:

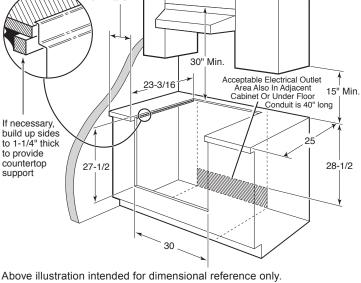
WB07T10680 - Black Filler Strip Assembly

INSTALLATION INFORMATION: Before installing, consult installation instructions for current dimensional data and additional requirements.

*NOTE: Check local codes for required breaker size.



KW RATING	
240V	10.8
208V	8.1
BREAKER SIZE	
240V	$40~\mathrm{Amps}^{\scriptscriptstyle\dagger}$
208V	$40~\mathrm{Amps}^{\scriptscriptstyle\dagger}$

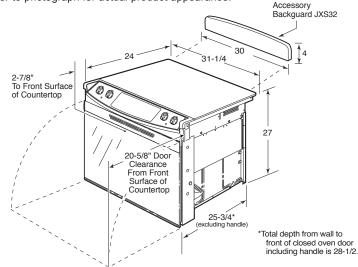


- 30" Min

Above illustration intended for dimensional reference only. Refer to photograph for actual product appearance.

Recommended 6" Min.

from walls



Dimension and installation information are shown in inches.





an Anti-Tip device. The installation required step in the installation



Listed by Underwriters Laboratories



For answers to your Monogram, GE Café[™] Series, GE Profile[™] Series or GE Appliances product questions, visit our website at qeappliances.com or call GE Answer Center® Service, 800.626,2000.

JDS28DF

GE Appliances 30" Drop-In Electric Range with Standard Clean Oven

FEATURES AND BENEFITS

Coil heating elements - Provide even heat and easy cleanup

Electronic oven controls - Electronic touch pads are easy to operate

 $4.4~\mathrm{cu}.$ ft. oven capacity - Enough room to cook an entire meal at once

Standard clean oven - Smooth surface and rounded corners make clean-up quick and easy $\,$

Chrome drip bowls - Contain spills and remove for easy cleaning

Model JDS28DFWW - White on white



