Café[™] Professional Series 30" Built-In **Convection French Door Double Wall Oven**

AF

CTD90FP4NW2 / CTD90FP3ND1 / CTD90FP2NS1





CTD90FP3ND1 Matte Black with Brushed Stainless handles



FEATURES

| Configuration | French Door |
|---------------------------|--|
| Cooking System | True European Convection with Direct Air (Both Ovens |
| Oven Cleaning Type | Self-Clean with Steam Clean Option |
| Cleaning Time | Variable with Delay Clean Option |
| ¥ | Convection Bake |
| | Convection Bake Multi-Rack |
| | Convection Broil Hi/Lo |
| | Convection Roast |
| | Turkey Mode Precision Cooking Modes |
| | Proof |
| | Thermal Bake |
| | Thermal Broil Hi/Lo |
| Oven Cooking Modes | Warming |
| Self-Clean Oven Door Lock | Automatic |
| Control Type | 7" Full-Color Touch LCD Screen |
| | 10-Pass Bake Element |
| | 10-Pass Dual Broil Element |
| Oven Features | Closed Door Broiling |
| | 2 Never-Scrub Roller Racks (Upper Oven) |
| Owen Deals Frankrung | 1 Never-Scrub Roller Rack, 1 Flat Rack (Lower Oven) |
| Oven Rack Features | 6 Embossed Rack Positions (Both Ovens) |
| Product Type | Wall Oven Double |
| | 12-Hour Shut-Off Capability Audible Preheat Signal |
| | Auto Recipe Conversion |
| | Sabbath Mode |
| | Control Lock Capability |
| | Cook Time |
| | C° or F° Programmable |
| | Delay Time |
| | Electronic Clock & Kitchen Timer Mis-Wire Detection |
| | Remote Enabled |
| | Scan-to-Cook |
| Oven Control Features | Temperature Probe |
| WiFi Connect | Built-In |
| | Amazon Alexa |
| | The Google Assistant |
| | IFTTT; Fresco |
| | Innit Sonos |
| Connected Capabilities | Google Home |
| Cooking Technology | Convection |
| Cooking lechhology | 2 Halogen Interior Oven Lights (Both Ovens) |
| | Black Gloss Finish |
| Oven Interior | Hidden Bake |
| | |

CAPACITY

| Ginnorri | | |
|-----------------------------|-----------------------|--|
| Total Capacity (cubic feet) | 10.0 | |
| Capacity (Cu. Ft.) | 5.0 Upper / 5.0 Lower | |
| Capacity (Cu. Ft.) | 5.0 Upper / 5.0 Lower | |

POWER / RATINGS

WEIGHTS & DIMENSIONS

| | 110 |
|-------------------------------------|---|
| Approximate Shipping Weight | 398 |
| Net Weight | 370 |
| Overall Height | 53 |
| Overall Width | 29-3/4 |
| Overall Depth | 26-3/4 |
| Cabinet Width | 30 |
| Cutout Dimensions (W x H x D) (in.) | 28-1/2 x 51-13/16 x 23-1/2 (With Pedestal Rails) 28-1/2 x 50-1/4 x 23-1/2 (Without Pedestal Rails) |
| Oven Interior Dimensions (lower) | 25 x 17-3/8 x 20-1/4 |
| Oven Interior Dimensions (upper) | 25 x 17-3/8 x 20-1/4 |
| | |

FEATURES & BENEFITS

Professional design brought to life - Bring unparalleled sophistication to your kitchen with a French door wall oven that exudes professional style and allows you to personalize the look with customizable handles and finishes

French door design for more approachable access - Bake with ease thanks to the purposeful French door design, which allows you to open both doors using a single hand and easily place food inside

Precision is the name of your cooking game - Confidently try new recipes and perfectly execute your favorites, using a smart system that automatically tracks progress, modifies temperatures and adjusts cook times

Brighten up life in the kitchen - Easily navigate wall oven settings using a stunning full color display that adds an unexpected touch of style to your kitchen

The perfect bake is now perfectly easy - Achieve unrivaled performance with the only system that delivers top-down true convection for consistent results on special occasion favorites like roasts, chicken, turkey and more

No preheat, no hassle - Save time with a variety of precision cooking modes that eliminate the need for preheating

Fried taste. Crisp texture. Less oil. - Make your favorite "fried" foods healthy, thanks to a mode that crisps without using oil for frying

Create a look that matches your personal style - Select any combination of premium finishes and hardware options to create a stunning look customized to any owner's taste

Enjoy convenient temperature control from anywhere - Preheat while running errands or change oven temperatures while doing yard work with the Cafe Appliances Kitchen app

The oven rack that handles it all - Easily remove heavy dishes with a roller rack that is specially designed to glide smoothly and stay in the oven during the self-clean cycle, so you never have to handle cumbersome racks again

The perfect fit you've always dreamed of - When you're updating your kitchen, attention to detail is a priority. That's why Café wall ovens are guaranteed for an exact fit or Café Appliances will pay up to \$300 toward modifications.

APPEARANCE

| | Café Pro Style |
|--------------|----------------------|
| Handle | Customizable |
| | Above Warming Drawer |
| Installation | Side-by-Side |

Café[™] Professional Series 30" Built-In Convection French Door Double Wall Oven

CAFÉ

Countertop

Cabinet Door

16" Min. Oven Door Front Clearance

CTD90FP4NW2 / CTD90FP3ND1 / CTD90FP2NS1

OPTIONAL ACCESSORIES

30" Never-Scrub Roller Rack UXWORXR30

WARRANTY

| Parts Warranty | Limited 1-Year Entire Appliance |
|----------------|---------------------------------------|
| Labor Warranty | Limited 1-Year Entire Appliance |
| Warranty Notes | See Written Warranty for Full Details |

DIMENSIONS AND INSTALLATION INFORMATION (IN INCHES)

Most 30" Wall Cabinets can be used with this unit

Note: These ovens are not approved for stackable installations. Cabinets installed adjacent to wall ovens must have an adhesion spec of at least a 194°F temperature rating.

Door handle protrudes 2-1/2" from door face. Cabinets and drawers on adjacent 45° and 90° walls should be placed to avoid interference with the handle.

Electric wall ovens are not approved for installation with a plug and receptacle. They must be hard wired in accordance with installation instructions.

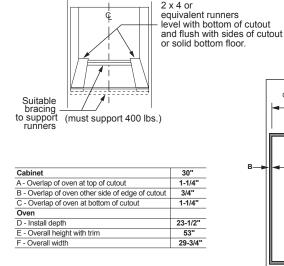
Installation Information:

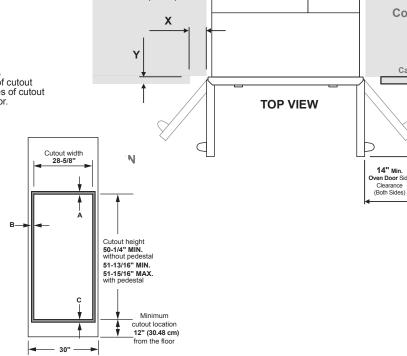
Before installing, consult installation instructions packed with product for current dimensional data and for alternate installation options.

Note: A minimum gap of 14" from either side of the wall oven to an adjacent 45 or 90 cabinet, drawer or was is required to avoid interference with the opening of the doors. The handles protrude 2-1/2" from the door face.

Countertops may need to be notched on either side of the wall oven to avoid interference with the opening of the doors.

THIS MODEL IS NOT APPROVED FOR FLUSH-MOUNT INSTALLATION



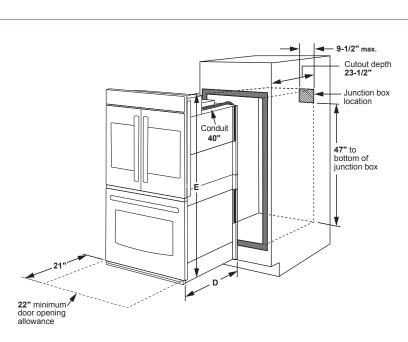


If Y = 0.0" then X = 0.0"

X = Y + 1.0'' (2.5 cm) Min.

Otherwise

DIMENSIONS AND INSTALLATION INSTRUCTIONS ARE SHOWN IN INCHES



Café[™] Professional Series 30" Built-In Convection French Door Double Wall Oven

CTD90FP4NW2 / CTD90FP3ND1 / CTD90FP2NS1



DIMENSIONS AND INSTALLATION INFORMATION (IN INCHES)

Note: 30" double electric wall ovens are approved for installation above 27" and 30" warming drawers.

Attention installer: Electric wall ovens are NOT approved for installation with a plug and receptacle. They must be hard wired into an approved junction box.

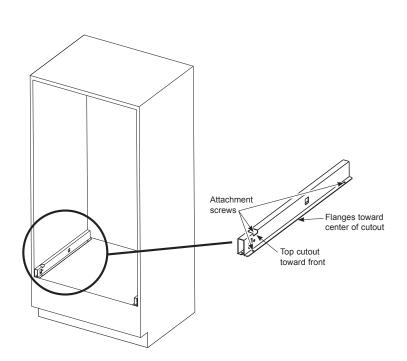
Important: Before installing, consult installation instructions packed with ALL products for current dimensional and combination data.

When to use the pedestal rails: When replacing an older GE Appliances 30" double wall oven with a new GE Appliances model. Cutout height = 51-13/16" to 51-15/16". This is our traditional cutout height.

When not to use the pedestal rails:

When replacing a 30" double wall oven from another manufacturer (i.e., Whirlpool) with a new GE Appliances model. Cutout height = 50-1/4". You will need to verify that the existing cutout matches the 50-1/4" dimension.

If the new GE Appliances 30" double wall oven is being installed into new construction (i.e., not a replacement), then the recommended installation is to use the pedestal rails.



ADDITIONAL ACCESSORIES





CXWDFHKPMBZ Brushed Bronze 3 handles (Standard on Matte White)

CXWDFHKPMSS Brushed Stainless 3 handles (Standard on Matte Black)

CXWDFHKPMBT

Brushed Black

3 handles









CXWDFHKPMCU Brushed Copper 3 handles

CXWDFHKPMCG Brushed Brass 3 handles

CXWDFHKPMFB Flat Black 3 handles