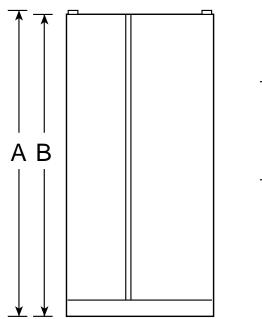
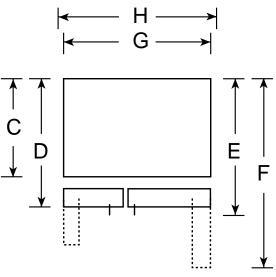


GE Appliances

TFX25ZABWW—"Z" Series Side-by-Side Refrigerator

Dimensions (in inches)





Note: If the doors cannot be fully opened because of an obstruction or a wall on either side, a door stop should be provided to prevent door or wall damage. If the doors cannot be opened at least 90 degrees, access to the drawers is limited.

Overall Dimensions	Height with hinge (in.) A	69-3/4
	Height without hinge (in.) B	68-3/4
	Depth without Doors (in.) C	28
	Depth with Doors (in.) D	30-1/4
	Depth plus Handle with Doors Closed (in.) E	32-1/2
	Depth with Doors open 90° (in.) F	49-3/4
	Width with Doors Closed (in.) G	35-3/4
	Width with Doors open 90° Less Door Handle(in.) H	36-1/8
Air Clearances	Each side (in.)	3/4 [†]
	Top (in.)	1
	Back (in.)	1
the transfer of the transfer o		

'If installed against a wall, allow clearance of 11-1/4" on freezer side to remove ice bin.

To remove fresh food pans, remove door bins.

10-1/2" Clearances required to remove fresh food full-size pan without disassembling.

For answers to your Monogram, GE Profile Performance Series, GE Profile, and GE appliance questions, call GE Answer Center service, 800.626.2000.








energy as refrigerator models made in 1980.





TFX25ZABWW—"Z" Series Side-by-Side Refrigerator



Features and Benefits

- 25.3 cu. ft. Capacity (Fresh Food 15.92 cu. ft. / Freezer 9.41 cu. ft.)
- Adjustable Humidity Vegetable/Fruit Crispers
- Adjustable Temperature Meat Pan
- Snack Pan
- 3 Adjustable, Spill Proof Glass Fresh Food Cabinet Shelves
- 4 Fresh Food Door Shelves (2 Adjustable Gallon Door Bins)
- Dairy Compartment with Butter Dish
- Utility Bin
- 4 Adjustable Wire Everwhite Freezer Shelves
- 1 Clear Sliding Freezer Storage Bin
- 6 Freezer Door Shelves
- Equipped for Optional Automatic Icemaker
- 2 Ice 'N Easy Trays with Ice Storage Bin
- Quiet Package
- Color-Matched Deluxe Door Handles
- Model TFX25ZABWW–White on White
- Model TFX25ZABAA—Almond on Almond