MONOGRAM 36" INTEGRATED FREEZER ZIF361NPRII







FULLY INTEGRATED COLUMN DESIGN

With concealed hinge offers a look of seamless perfection that installs flush with surrounding cabinetry

STATEMENT AND MINIMALIST COLLECTION REFRIGERATOR HANDLES (SOLD SEPARATELY)

Designed to enhance choice and customization, Statement and Minimalist Collection refrigerators do not come with handles. Handles must be chosen separately and ordered through a Monogram representative

PANEL-READY EXTERIOR WITH SIX-WAY ADJUSTABILITY

Accepts Statement or Minimalist Collection stainless steel panels ordered separately from Monogram or custom panel & handle from your cabinet maker

RETROFIT CAPABILITY

Allows you to replace a 35 1/2" or 36" single installed product with a 36" column product with no cabinet or electrical modifications. Allows you to replace two 36" dual installed products with two 36" column products with no cabinet or electrical modifications.

FINELY CRAFTED, ADJUSTABLE ALUMINUM DOOR BINS WITH GLASS ACCENTS

Offer easy access to quick-grab items

ADJUSTABLE GLASS SHELVES WITH INTEGRATED LED LIGHTING

Provide convenient storage and a clean appearance

REMOTE CONNECTIVITY VIA WIFI

Allows you to wirelessly control freezer settings from your smartphone, using an available app

REMOVABLE ICE STORAGE AND MULTIPLE SLIDE-OUT BINS Provide added convenience

WATER FILTRATION SYSTEM Supplies you with clean, fresh-tasting ice cubes

UPFRONT, ELECTRONIC-TOUCH CONTROLS

Make it easy to adjust climate settings to create ideal food storage conditions

RAMP-UP LED INTERIOR LIGHTING

Throughout the freezer compartment accentuates the sophisticated interior and allows easy viewing of contents

DEDICATED EVAPORATOR SEALED SYSTEM

Helps maintain a precise temperature throughout the freezer compartment

SABBATH MODE

Designed to disable functions in accordance with Sabbath-observing practices





SPECIFICATIONS

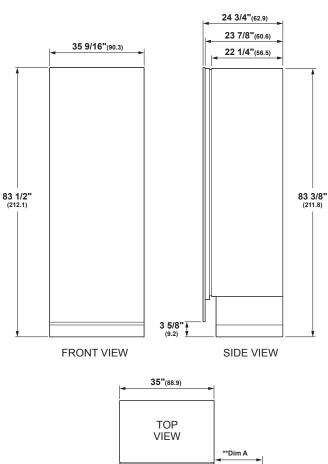
Overall Width	35 9/16" (90.3 cm)
Overall Height	83 1/2" (212.1 cm)
Overall Depth	24 3/4" (62.9 cm)
Door Clearance at 90°	39 3/8" (100.0 cm)
Cutout Width	35 13/16" (91.0 cm)
Cutout Height	84" (213.4 cm)
Cutout Depth	25" (63.5 cm)
Plumbing Requirements	GE SmartConnect kit
Net Weight (approx)	530 lb (240.9 kg)

ATTENTION ELECTRICIAN:

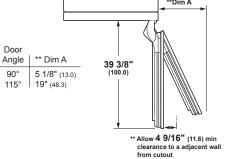
A 115 volt 60Hz, 15 or 20 amp power supply is required. An individual properly grounded branch circuit or circuit breaker is recommended. For multiple unit installation, each unit requires separate individually properly grounded circuit or breaker and separate properly grounded 3-prong electrical receptacle recessed.

A WARNING:

When installing appliance, you must use and follow the product installation instructions. These can be found with unit or on web at monogram.com.



OVERALL DIMENSIONS

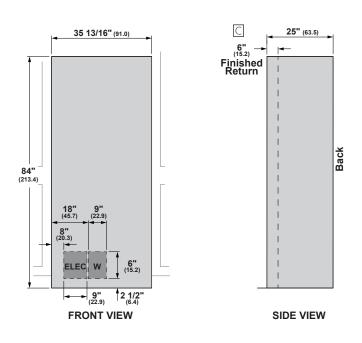


** Dimensions based on handle height of 2 9/16" (6.5)

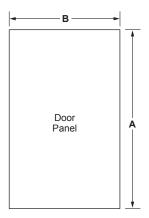
Dimensions in parentheses are in centimeters unless otherwise noted. Actual product dimensions may vary due to manufacturing tolerances.



SINGLE INSTALLATION



FLUSH 3/4" PANEL DIMENSIONS SINGLE INSTALLATION



PANEL DIMENSIONS



INTEGRATED INSTALLATION

HELPFUL TIPS

- C A minimum 6" (15.2) finished return matching cabinet exterior recommended on interior on all sides and top at front of opening
- Trimmed freezers are designed to be customized with decorative panels. Field-installed 3/4" custom door panels are required.
- Maximum total panel weight: 36" door panel – 58 lbs. Note: For panels constructed with rails and stiles (5-panel), the rails and stiles must be a minimum of 2" wide.
- For Custom Panels: Use templates provided with units to predrill holes for mounting panel brackets (provided with unit). Adjustment screws and instructions also provided with units.
- Requires custom handle from cabinet maker.
- Stainless steel handle and panel options: ZK1SN369RLH: Left-hand 36" stainless steel door panel ZK1SN364RRH: Right-hand 36" stainless steel door panel ZKSP1H1CNSS: Minimalist handle for stainless steel panels only ZKSP1H1PNSS: Statement handle for stainless steel panels only

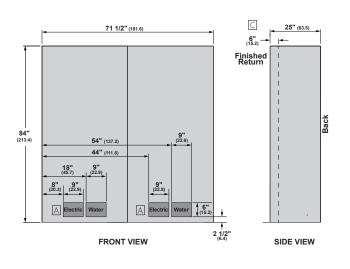
A WARNING:

When installing appliance, you must use and follow the product installation instructions. These can be found with unit or on web at monogram.com.

This document is intended for cabinet and panel construction only.



DUAL INSTALLATION 36" INTEGRATED FREEZER, ZIF361NPRII AND 36" INTEGRATED REFIGERATOR, ZIR361NPRII

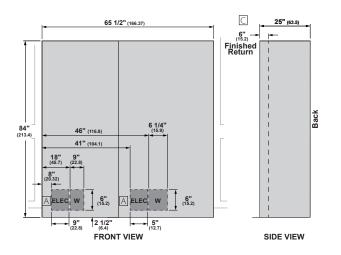


INTEGRATED INSTALLATION

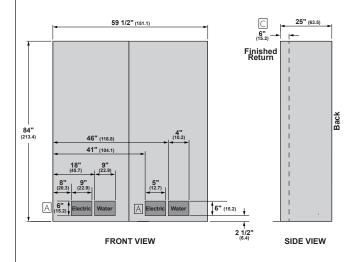
HELPFUL TIPS

- A separate 115V, 60Hz, 15- or 20-amp power supply is recommended for each product.
- B Cutout based on installation of two products with a left-and-right-hand door swing.
- C A minimum 6" (15.2) finished return matching cabinet exterior recommended on interior on all sides and top at front of opening

DUAL INSTALLATION 36" INTEGRATED FREEZER, ZIF361NPRII AND 30" INTEGRATED REFRIGERATOR, ZIR301NPNII

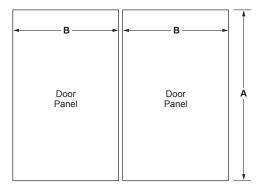


DUAL INSTALLATION 36" INTEGRATED FREEZER, ZIF361NPRII AND 24" INTEGRATED REFRIGERATOR, ZIR241NPNII





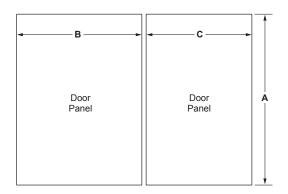
FLUSH 3/4" PANEL DIMENSIONS DUAL INSTALLATION WITH 36" FREEZER, ZIF361NPRII AND 36" REFRIGERATOR, ZIR361NPRII



PANEL DIMENSIONS



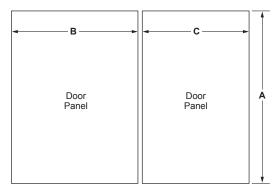
FLUSH 3/4" PANEL DIMENSIONS DUAL INSTALLATION WITH 36" FREEZER, ZIF361NPRII AND 30" REFRIGERATOR, ZIR301NPNII



PANEL DIMENSIONS

А	В	С
79 7/8"	35 9/16"	29 9/16"

FLUSH 3/4" PANEL DIMENSIONS DUAL INSTALLATION WITH 36" FREEZER, ZIF361NPRII AND 24" REFRIGERATOR, ZIR241NPNII



PANEL DIMENSIONS

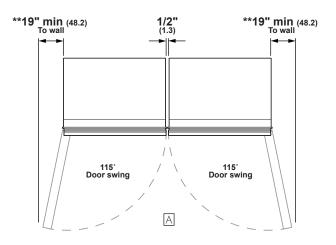
INTEGRATED INSTALLATION

HELPFUL TIPS

- Trimmed freezers are designed to be customized with decorative panels. Field-installed 3/4" custom door panels are required.
- Maximum total panel weight: 24" door panel – 45 lbs
 30" door panel – 48 lbs
 36" door panel – 58 lbs
 Note: For panels constructed with rails and stiles (5-panel), the rails and stiles must be a minimum of 2" wide.
- For Custom Panels: Use templates provided with units to pre-drill holes for mounting panel brackets (provided with unit). Adjustment screws and instructions also provided with units.
- Requires custom handle from cabinet maker.
- Stainless steel handle and panel options: ZK1SN249NLH: Left-hand 24" stainless steel door panel ZK1SN244NRH: Right-hand 24" stainless steel door panel ZK1SN309NLH: Left-hand 30" stainless steel door panel ZK1SN304NRH: Right-hand 30" stainless steel door panel ZK1SN364RRH: Right-hinge 36" stainless steel door panel ZK1SN369RLH: Left-hinge 36" stainless steel door panel ZKSP1H1CNSS: Minimalist handle for stainless steel panels only ZKSP1H1PNSS: Statement handle for stainless steel panels only
- Dual installation full width toekick options: ZKK60P: 60" stainless toekick ZKK66R: 66" stainless toekick ZKK72R: 72" stainless toekick



DUAL PRODUCT CLEARANCES



** Dimensions based on handle height of 2 9/16" (6.5)

INTEGRATED INSTALLATION

HELPFUL TIPS

A In a side-by-side installation of a left-and-right-hand door swing product, 1/2" clearance between the units is required. Also required is Side-by-Side Heater/Dual Installation Kit, ZKUN