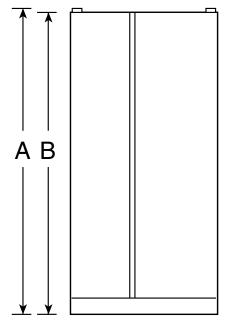
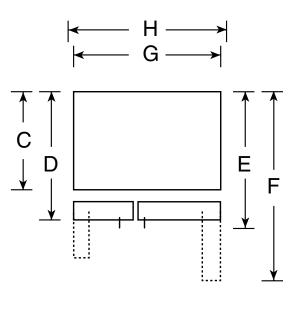


## TFX26PRDWW—GE Profile<sup>™</sup> 25.6 Cu. Ft. Side-by-Side Refrigerator with Dispenser

## **Dimensions (in inches)**





**Note:** If the doors cannot be fully opened because of an obstruction or a wall on either side, a door stop should be provided to prevent door or wall damage. If the doors cannot be opened at least 90 degrees, access to the drawers is limited.

For answers to your Monogram,®

GE Profile Performance Series,™

GE Profile<sup>™</sup> or GE appliance questions, call GE Answer Center<sup>®</sup> service, 800.626.2000.



Total volume and shelf area are calculated by the Association of Home Appliance Manufacturers' standards.

Listed by Underwriters Laboratories



Today's GE refrigerators use about 50% as much energy as refrigerator models made in 1980.

Overall Dimensions	Height with hinge (in.) <b>A</b>	09-3/4
	Height without hinge (in.) <b>B</b>	68-3/4
	Depth without Doors (in.) <b>C</b>	28
	Depth with Doors (in.) <b>D</b>	30-1/4
	Depth plus Handle with Doors Closed (in.) <b>E</b>	32-1/2
	Depth with Doors open 90° (in.) <b>F</b>	49-3/4
	Width with Doors Closed (in.) <b>G</b>	35-3/4
	Width with Doors open 90° Less Door Handle(in.) <b>H</b>	36-1/8
Air Clearances	Each side (in.)	<b>3/4</b> ⁺
	Top (in.)	1
	Back (in.)	1

60\_2//

 $^{\rm t}lf$  installed against a wall, allow clearance of 11-1/4" on freezer side to remove ice bin.

To remove fresh food pans, remove door bins.


Hoight with hings (in ) A

13-5/8" Clearances required to remove fresh food full-size pan without disassembling.For  $% \left( {{\left[ {{{\rm{T}}_{\rm{T}}} \right]}_{\rm{T}}} \right)$ 

Built-In apperance, allow height space of 69-3/4" on 26 cu. ft. Plus, allow additional space for any necessary leveling adjustments



## TFX26PRDWW—GE Profile<sup>™</sup> 25.6 Cu. Ft. Side-by-Side Refrigerator with Dispenser



## **Features and Benefits**

- 25.6 cu. ft. Capacity (Fresh Food 16.0 cu. ft. / /Freezer 9.59 cu. ft.)
- LightTouch! Dispenser Delivers Chilled Water, Cubed and Crushed Ice through the Door
- Freshness Center<sup>™</sup> (1 Adjustable Humidity Crisper, 1 Convertible Meat Keeper with Cold Control and 1 Adjustable Humidity Snack Pan) with Spill-Proof Cover
- 3 Adjustable Glass Fresh Food Cabinet Shelves (2 Slide Out, Spill Proof)
- Quick Space<sup>™</sup> Shelf
- 4 ClearLook<sup>™</sup> Modular Fresh Food Door Shelves (2 Adjustable with Gallon Storage)
- Dairy Compartment with Glass Butter Dish
- Utility (Egg) Bin
- Beverage Rack
- Equipped for Optional Icemaker
- 3 Wire Everwhite, Slide Out Freezer Baskets
- 1 Clear Sliding Freezer Storage Bin
- 5 Freezer Door Shelves
- Quiet Package I
- Color-Matched Premium Deluxe Door Handles
- Model TFX26PRDWW–White on White
- Model TFX26PRDBB–Black on Black
- Model TFX26PRDAA–Almond on Almond