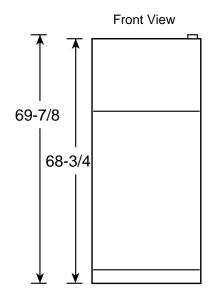
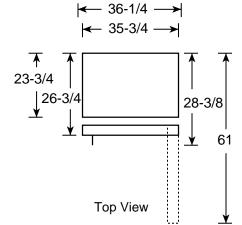


# Profile Performance Series

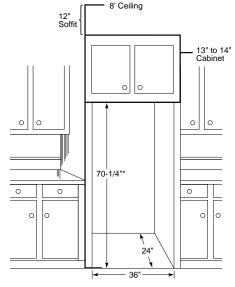
# TNX22PACBB - GE Profile Performance™ 21.9 Cu. Ft. CustomStyle™ No-Frost Top-Freezer Refrigerator

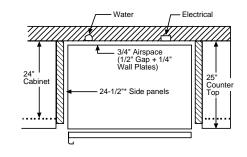
### Case Dimensions (in inches/cm.)





# Rough-In Dimensions (in inches/cm.)





# Standard, New Construction and Replacement Installation Installation Tips to Maximize the Built-In Look

- All wall/floor moulding should be removed prior to installation.
- Water recess on rear wall recommended to prevent water line damage. 48" minimum length 1/4" diameter water line tubing recommended.
- When possible, recess both copper water line and electrical outlet. (See local codes)
- Front and rear leveling legs are adjustable for the built-in look. (See owner's manual)

#### Handle Side Clearance

-At least 2" (51 mm) on the handle side for fingertip clearances.

#### **Top and Bottom Clearance**

-At least 3/16" (4.75 mm) at the top and bottom edges to allow for trim flange.

### Hinge Side Clearance

- -The installation of 3/4" (19 mm) thick side panels requires less clearance because the space between the door and adjacent countertop is wider.
- To avoid door contact to countertop consider:
- -Miter the corner of the adjacent countertops 45°, or
- -pull the refrigerator forward enough to avoid contact.

IMPORTANT: Before finalizing specifications for your GE Profile Performance™ CustomStyle™ Refrigerator, Please NOTE:

- · A minimum of 36" is required for refrigerator installation
- Be sure to allow for 1/2" or 3/4" side panels in addition to the 36" minimum

For answers to your Monogram,®

GE Profile Performance Series,™

GE Profile<sup>™</sup> or GE appliance questions, call

GE Answer Center® service, 800.626.2000.



Total volume and shelf area are calculated by the Association of Home Appliance Manufacturers'

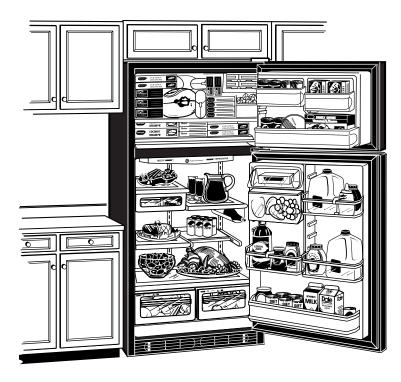






# Profile Performance Series

# TNX22PACBB - GE Profile Performance™ 21.9 Cu. Ft. CustomStyle™ No-Frost Top-Freezer Refrigerator



### **Features and Benefits**

- 21.9 cu ft Capacity (Fresh Food 15.4 cu ft / Freezer 6.5 cu ft)
- Equipped for Optional Automatic Icemaker
- 2 Adjustable Humidity Window Vegetable/Fruit Crispers
- Adjustable Temperature Meat Pan
- Slide-Out, Spill-Proof Crisper Cover
- 4 Adjustable Glass Fresh Food Cabinet Shelves (3 Slide Out, 3 Spill Proof)
- 3 Adjustable Modular Door Bins with Gallon Storage
- 1 Fixed Fresh Food Door Shelf
- Quick Space<sup>™</sup> Shelf
- Quick Store<sup>™</sup> Bin
- Beverage Rack
- Slide-Out, Slide-Over Pans
- Modular Dairy Compartment with Glass Butter Dish
- Snugger<sup>™</sup> Clips
- 2 Adjustable Wire Everwhite Freezer Compartment Shelves
- 3 Freezer Door Bins (2 Adjustable; 1 Fixed with Gallon Storage)
- 4 Ice 'N Easy Trays with Ice Storage Bin
- Interior Freezer Light
- Dual Upfront Temperature Controls
- Bright Fresh Food Upfront Lighting
- Color-Matched Premium Deluxe Door Handles
- Model TNX22PACWW White on white
- Model TNX22PACBB Black on black
- Model TNX22PACCC Bisque