## **AH12H09E3B**

Hotpoint® PTAC Heat Pump Unit with Electric Heat Backup 20 amps, 265 Volt

### **DIMENSIONS AND INSTALLATION INFORMATION (IN INCHES)**

#### **ELECTRICAL WIRING**

• All wiring, including installation of receptacle, must be made in accordance with local electrical codes and regulations.

**NOTE:** Aluminum wiring may pose special problems – consult a qualified electrician.

#### **GRILLE OPTIONS**

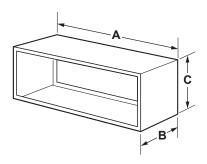
Stamped Aluminum Grille – RAG70

#### **ELECTRICAL CONNECTION**

- 265V Hotpoint PTACs require the use of a subbase (sold separately). Installation must comply with local electrical codes and regulations.
- Power cord is permanently attached on all Hotpoint chassis.

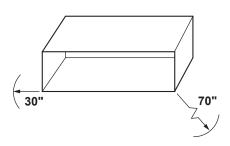
AH12 ELECTRIC HEATER	
265 VOLT	SUBBASE CONNECTED UNITS
Heater Watts	3,500
Heater BTU	10,900
Heater Amps	13.2
Min Circuit	20
Recommended protective Device	20 amp time-delay fuse or breaker
AH12 HEAT PUMP	
Heat Pump Watts	620
Heat Pump BTU	8,000
COP	3.3

#### WALL CASE DIMENSIONS



RAB80 WALL SLEEVE
Heavy-gauge galvanized steel, with
insulation, for quick self-assembly.
A – 42", B – 13-3/4", C – 16"

#### **MAXIMUM CORD EXTENSION**



# WALL OPENING DIMENSIONS Add 1/4" to A and C dimensions for all cut-outs.

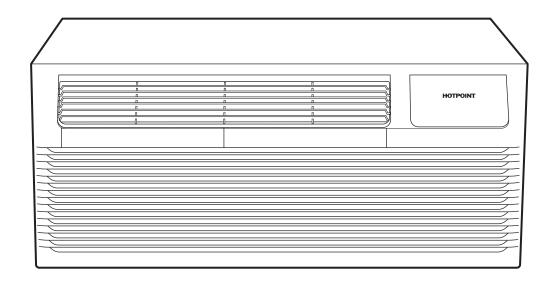
RAB80 16-1/4" Min. H x 42-1/4" Min. W

## **AH12H09E3B**

Hotpoint® PTAC Heat Pump Unit with Electric Heat Backup 20 amps, 265 Volt

#### **FEATURE AND BENEFITS**

- 9,000 cooling BTU
- 11.3 EER
- 8,000 heating BTU
- 3.3 COP
- R32 Refrigerant Environmental friendly, low GWP (Global Warming Potential)
- **3-Speed Fan** Give guests control over their comfort with three fan speeds to choose from
- **4-Temperature Limiting Options** Easily select one of four temperature ranges for peak efficiency and total customer comfort
- Intuitive Display Allow guests to easily customize their preferred settings and reduce maintenance calls with an easy-to-use control panel
- **Power Cord (LCDI) Included** Hotpoint PTACs come with an attached cord for a quick and easy installation
- Automatic Emergency Heat Keep guests comfortable with a heating option that uses electric resistance heat in heat pump mode
- Freeze and Frost Protection Automatic freeze and indoor frost control keep units operating in peak condition
- Auto Power Recovery In case of power failures, units automatically resume their operation when power restores, reducing maintenance calls
- **Self Diagnostics** Quickly and easily identify service needs with a nine-point diagnostic code system
- Backed by an Industry Leader With a long history of creating durable products at an affordable price, Hotpoint is your trusted PTAC brand





PRELIMINARY SPECIFICATIONS - SUBJECT TO CHANGE

2 31-5000820 Rev. 0