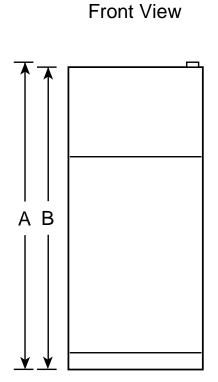
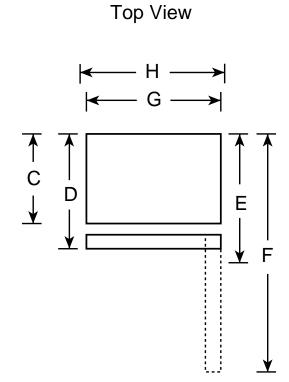


GE Appliances

GTS16KBM – GE 15.6 Cu. Ft. Top-Freezer Refrigerator

Dimensions (in inches)





	
Height to top of hinge (in.) A	64-3/4
Height to top of case (in.) B	64-1/4
Height to mid-freezer (in.)	54-3/8
Case depth without door (in.) C	25-7/8
Case depth less door handle (in.) D	29-1/8
Case depth with door handle (in.) E	31
Case depth less door handle (in.) D Case depth with door handle (in.) E Depth with fresh food door open 90° (in.) F Width (in.) G Width with door open 90° less door handle (in.) H	54-7/8
	28
	28-5/8
Each side (in.)	3/4
Top (in.)	1
Back (in.)	1
	Height to top of case (in.) B Height to mid-freezer (in.) Case depth without door (in.) C Case depth less door handle (in.) D Case depth with door handle (in.) E Depth with fresh food door open 90° (in.) F Width (in.) G Width with door open 90° less door handle (in.) H Each side (in.) Top (in.)



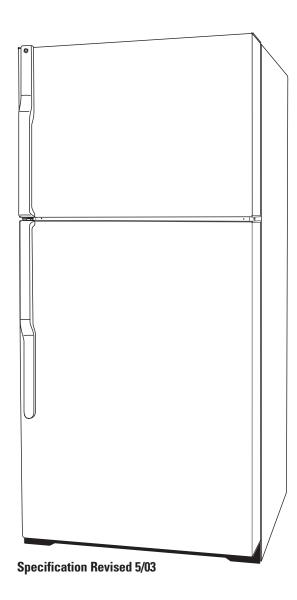
Total volume and shelf area are calculated by the Association of Home Appliance Manufacturers' standards



For answers to your Monogram,® GE Profile™ or GE® appliance questions, visit our website at GEAppliances.com or call GE Answer Center® service, 800.626.2000.

GE Appliances

GTS16KBM – GE 15.6 Cu. Ft. Top-Freezer Refrigerator



Features and Benefits

- 15.6 cu ft Capacity (Fresh Food 12.87 cu. ft./Freezer 4.98 cu. ft.)
- Equipped for Optional Automatic Icemaker
- 2 Adjustable Humidity Fruit/Vegetable Crispers
- Snack Pan
- 4 Adjustable Split, Spill-Proof Glass Fresh Food Cabinet Shelves
- 3 Adjustable, Modular Gallon Fresh Food Door Bins
- Dairy Compartment with Butter Dish
- 1 Adjustable Full-Width Wire Everwhite Freezer Compartment Shelf
- 2 Freezer Modular Door Bins
- 2 Ice 'N Easy Trays
- Utility Bin
- Deluxe Quiet Design
- Color-Matched Door Handles
- Model GTS16KBMWW White on white
- Model GTS16KBMCC Bisque on bisque