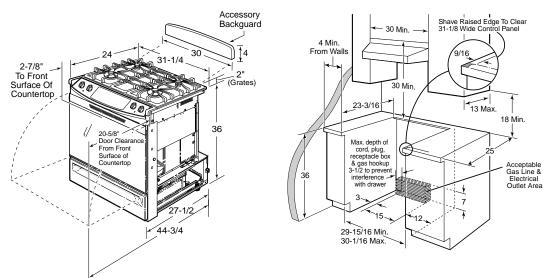


# JGS968BH/KH/SH/TH – GE Profile™ 30" Slide-In Gas Range

## Dimensions (in inches) and Installation Information



You must use the rear filler strip kit shipped with the range or the optional accessory backguard (JXS31, JXS32, JXS33, JXS34) when installing these ranges.

**Note:** Cabinets installed adjacent to slide-in ranges must have an adhesion spec of at least 194°F temperature rating.

#### Optional Kits for Slide-In Gas Ranges:

(Available at additional cost)

#### Lower/Side Trim Kits

JXS52BB—Lower Trim Kit (Black) JXS53WW—Lower Trim Kit (White) JXS55CC—Lower Trim Kit (Bisque)

#### **Endcap Kit**

JXS40—Endcap kit to accommodate replacement where countertop may already be notched.

#### **Accessory Backguards**

JXS31—White Accessory Backguard JXS32—Brushed-Chrome Accessory Backguard

JXS34—Black Accessory Backguard

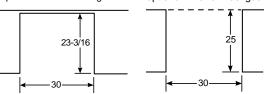
JXS35—Bisque Accessory Backguard

**Installation Information:** Before installing, consult installation instructions packed with product for current dimensional data.

## **Counter Cutout Dimensions (in inches)**

If you are NOT using the optional Filler or Backguard:

If you are using the optional Filler or Backguard:





All GE ranges are equipped with an Anti-Tip device. The installation of this device is an important, required step in the installation of the range.






For answers to your Monogram,® GE Profile™ or GE appliance questions, visit our website at GEAppliances.com or call GE Answer Center® service, 800,626,2000.



## JGS968BH/KH/SH/TH – GE Profile<sup>™</sup> 30" Slide-In Gas Range



### **Features and Benefits**

- Two speed gas convection oven Circulates the air throughout the oven cavity ensuring better baking and roasting results.
- Convection bake Provides ideal airflow throughout the oven cavity, ensuring better baking results.
- Convection roast Provides even cooking and consistent results, roasting meats up to 25% faster than a conventional oven.
- Self-clean oven Conveniently cleans the oven cavity without the need for scrubbing.
- Glass touch controls Features the smooth glass design that is easy-to-operate and easy-to-clean.
- Power Boil™ burner Delivers 15,000 BTUs of forceful heat for rapid boiling.
- Precise simmer burner Offers a low setting of 600 BTUs, ensuring more temperature control for simmering.
- Certified Sabbath mode Prepared foods can stay warm in accordance with Kosher law.
- Model JGS968BHBB Black on black
- Model JGS968KHCC True bisque
- Model JGS968SHSS Stainless steel
- Model JGS968THWW True white