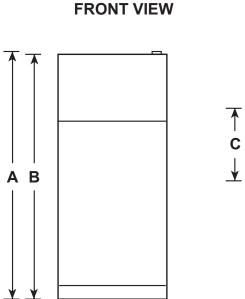
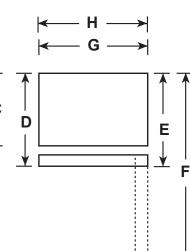
HPS15BTH

Hotpoint[®] 14.6 Cu. Ft. Recessed Handle Top-Freezer Refrigerator

DIMENSIONS AND INSTALLATION INFORMATION (IN INCHES)

OVERALL DIMENSIONS	Height to top of hinge (in.) A	61-3/4
	Height to top of case (in.) B	61-1/4
	Case depth without door (in.) C	25-3/4
	Case depth less door handle (in.) D	29-1/2
	Case depth with door handle (in.) E	29-1/2
	Depth with fresh food door open 90° (in.) ${\bf F}$	55-7/8
	Width (in.) G	28
	Width with door open 90° with door handle (in.) ${\rm \textbf{H}}$	28-1/2
AIR CLEARANCES	Each side (in.)	3/4
	Top (in.)	1
	Back (in.)	2





TOP VIEW



Listed by Underwriters Laboratories



Hotpoint.

For answers to your Monogram, GE Caf^{€™} Series, GE Profile[™] Series or GE Appliances product questions, visit our website at geappliances.com or call GE Answer Center[®] Service, 800.626.2000.

Specification Revised 1/16


HPS15BTH

Hotpoint[®] 14.6 Cu. Ft. Recessed Handle Top-Freezer Refrigerator

FEATURES AND BENEFITS

Upfront temperature controls - Easy-to-use controls regulate both fresh food and freezer sections Adjustable wire shelves - Moveable racks can handle a variety of foods Fixed gallon door shelves - Provides the ideal space for storing gallon containers in the door Sealed drawers with glass cover - Maintain a high-end appearance while keeping foods fresh Equipped for optional icemaker - Easily accommodates the installation of an icemaker Model HPS15BTHLWW – White Model HPS15BTHRWW – White Model HPS15BTHRBB - Black Model HPS15BTHLCC – Bisque Model HPS15BTHRCC – Bisque





Hotpoint