

GE Appliances

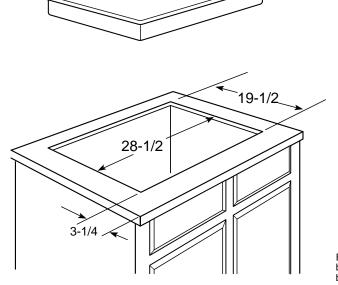
21-1/4

JGP320EV—Built-In Gas Cooktop

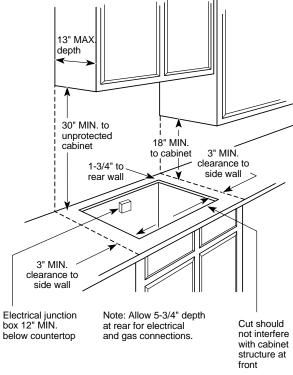
Cooktop

Dimensions (in inches)

30-1/4-



Counter Installation Dimensions (in inches)



For answers to your GE appliance questions, call GE Answer Center® service, 800.626.2000.



AGA Requirement: All gas cooktop models required 3-1/2" free area below countertop surface to combustible material. Requires 18" minimum from cooktop to adjacent overhead cabinets.

Note: If installing a gas sealed burner model with a GE Telescopic Downdraft System, consult both cooktop and downdraft installation instructions packed with product before installing. Cooktop gas/electric supply may needs to be re-routed to install downdraft.

Electrical Rating: 120V, 60Hz, 5A

Installation With Single Wall Oven Information:

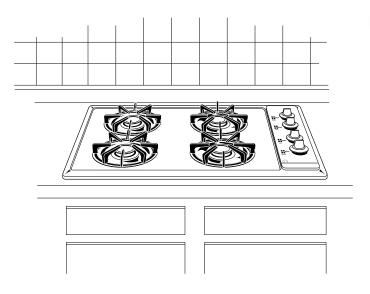
30" Gas Cooktops are approved for use over select GE 27" Wall Ovens. 30" and 36" Gas Cooktops are approved for use over select 30" Wall Ovens. Refer to cooktop and wall oven installation instructions, [Pub. No. 31-10167 (JKP18AV/17WV/16GV/15AV/14WV/13GV/ JKS05GV); Pub. No. 31-10125 (JTP18AV/17WV/16GV/14WV/13GV)] packed with product for current dimensional data.

Installation Information: Before installing, consult installation instructions packed with product for current dimensional data.



GE Appliances

JGP320EV—Built-In Gas Cooktop



Features and Benefits

- White or Black Lift-Up Cooktop
- 30" Porcelain-Enameled Cooktop
- Color-Matched Glass Control Panel
- Standard Cooktop Burners
- Standard Porcelain Steel Grates
- Electronic Pilotless Ignition
- One-Piece Chrome Drip Pans