# JKP90DP

## GE® 27" Built-In Double Microwave/Thermal Wall Oven

#### Dimensions and Installation Information (in inches)

**Note:** Cabinets installed adjacent to wall ovens must have an adhesion spec of at least a 194°F temperature rating.

**Note:** if marks, blemishes or the cutout opening is visible above the installed oven, it may be necessary to add wood shims under the runners and front trim until the marks or openings are covered.

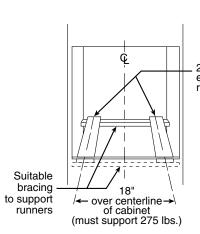
Note: Door handle protrudes 3" from door face. Cabinets and drawers on adjacent 45° and 90° walls should be placed to avoid interference with the handle

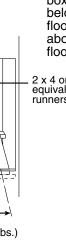
Electric wall ovens are not approved for installation with a plug and receptacle. They must be hard wired in accordance with installation instructions.

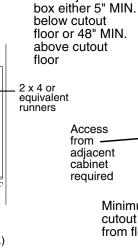
**Installation Information:** Before installing. consult installation instructions packed with product for current dimensional data.

**Note:** These ovens are not approved for stackable or side-by-side installations.

KW Rating		
240V	6.4	
208V	4.8	
Breaker Size		
240V	30 Amps	
208V	30 Amps	



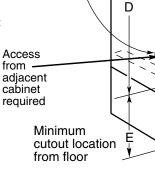




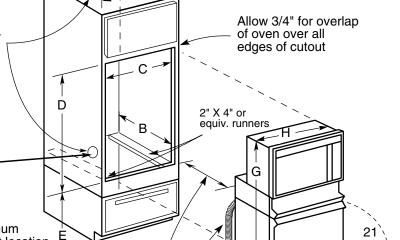
Recommended

junction box

locations. Locate junction



10



Conduit

(48-1/2"

lona)

Allow minimum of 21" for clearance to adjacent corners, drawers, walls, etc.

Cabinet	27"
A – Cabinet width required	27" min.
B – Minimum cabinet depth	23-5/8"
C – Opening width	25" min 25-1/4" max
D – Opening height	41-1/4" max
E – Minimum cutout location from floor	22"
Oven	
F – Overall depth*	23-5/8"
G – Overall height with trim	43" - 43-7/8"
Overall height without trim	42-1/8"
H – Overall width	26-5/8"

<sup>\*</sup>Depth including door handle is approximately 26-7/10" min. to 26-8/10" max.







## JKP90DP

## GE® 27" Built-In Double Microwave/Thermal Wall Oven

#### **Features and Benefits**

- Self-Clean Oven (lower oven) Cleans the oven cavity without the need for scrubbing
- 3.8 cu. ft. capacity Enough room to cook an entire meal at once
- Electronic Oven Controls Electronic touch pads are easy to operate
- 1.6 cu. ft. Microwave The spacious-capacity microwave oven features built-in sensor controls
- Sensor Cooking Controls (upper oven) Provide a built-in sensor in the upper microwave that automatically calculates and adjusts cooking times and power levels for favorite foods
- Turntable (upper oven) Rotates food throughout the cooking cycle for even cooking results
- Model JKP90DPBB Black on black
- Model JKP90DPCC Bisque on bisque
- Model JKP90DPWW White on white

