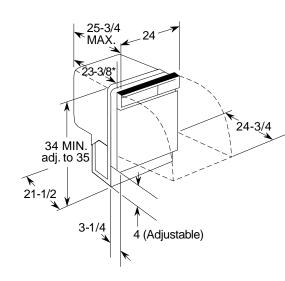
HOTPOINT

HDA3400G - Hotpoint Built-In Dishwasher

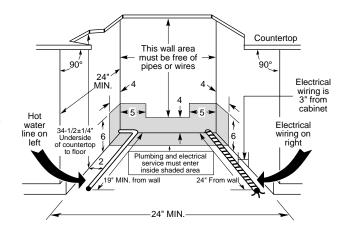
Dishwasher Dimensions (in inches)



Electrical Rating

Voltage AC120					
Hertz60					
Total connected load amperage8.6					
Calrod® heater watts500					
For use on adequately wired 120-volt, 15-amp					
circuit having 2-wire service with a separate					
ground wire. This appliance must be grounded					
for safe operation.					

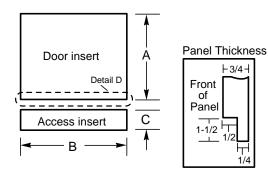
Installation Information (in inches)



Note: Dishwasher must not be installed more than 10' from sink for proper drainage. All plumbing and electrical work must be in accordance with local codes. Dishwasher includes drain hose and leveling legs.

Installation Information: Before installing, consult installation instructions packed with product for current dimensional data.

Wood Insert Cut-Out Dimensions (in inches)



				Panel	
Models/Kits	A	В	С	Thickness	
GPF325 Kit	18-7/8″	23-9/16"	3-11/16"	1/4"	
			3-3/4" to 4-1/4"**		
GPF375 Kit	18-15/16"	23-5/8"*	4-1/4"**	3/4"	

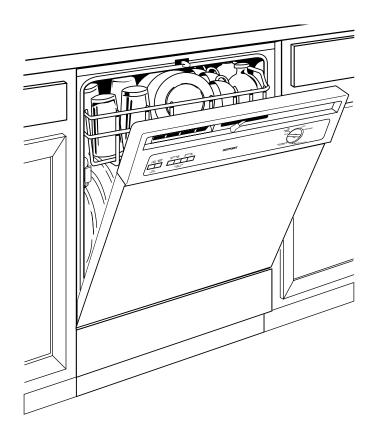
*Bottom of panel must be notched 1-1/2" x 1/2" to clear access panel. (See illustration above)

**Adjustment required to match adjcent cabinets fronts due to leveling leg adjustment, 4" nominal.



HOTPOINT

HDA3400G - Hotpoint Built-In Dishwasher



Features and Benefits

- Energy Star Qualified
- Power Wash II System with Self-Cleaning Filter and 3 Wash Levels
- Dial Controls with Pushbuttons
- Deluxe Plus Upper Rack
- Deluxe Lower Rack
- Deluxe Silverware Basket
- 5 Cycle / 22 Option Selections: Pots & Pans, Normal Wash, Water Saver (Dial), Plate Warmer (Dial), Rinse Only (Dial); Heated Dry (Rocker), Hi-Temp Wash and Hot PreWash Option (Dial)
- Rinse Aid Dispenser
- Steel Door
- QuietPower[™] Motor
- Standard Sound Insulation Package
- Model HDA3400GWW White on white
- Model HDA3400GBB Black on black