RA720K Hotpoint 20" Free-Standing Electric Range

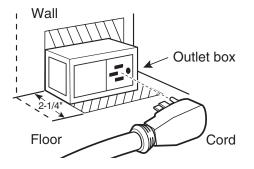
DIMENSIONS AND INSTALLATION INFORMATION (IN INCHES)

RECEPTACLE LOCATIONS

Locally approved flexible service cord or conduit must be used because terminals are not accessible after range installation. See shaded area in drawings for location of electrical outlet box. Recommended outlet locations allow range to be installed directly against rear wall.

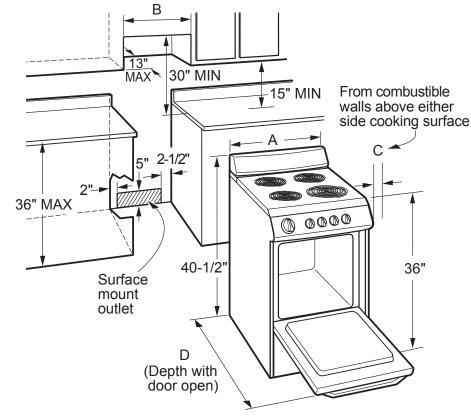
KW RATING			
240V	9.2		
208V	6.9		

Wall Mounted



Recommended acceptable electrical outlet area. Orient the electrical receptacle so the length is parallel to the floor.

Hotpoint



Models	А	В	С	D
20" wide	20-3/8"	20-3/8"	2"	41"
24" wide	24-3/8"	24-3/8"	2"	41"

For answers to your Monogram, GE Café[™] Series, GE Profile[™] Series or GE Appliances product questions, visit our website at geappliances.com or call GE Answer Center[®] Service, 800.626.2000.



R

All GE ranges are equipped with an Anti-Tip device. The installation of this device is an important, required step in the installation of the range.

Specification Revised 12/15

RA720K Hotpoint 20" Free-Standing Electric Range

FEATURES AND BENEFITS

Coil heating elements – Provides consistent and even heat on the cooktop with a plug-in element that is removable for easy cleaning

Chrome drip bowls - Contain minor spills and are removable for easy cleaning

Lift-up cooktop – Cooktop lifts up for easy access to porcelain-enameled subtop


Two oven racks – Feature a durable construction to help accommodate any size or type of cookware

Broiler pan with grid – Convenient broiler pan can be used when broiling for crisping and browning

Visor handle - Features a classic design and easy cleanability

Model RA720KWH - White

Model RA720KCT - Bisque



Hotpoint.