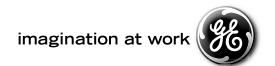


GE Profile[™] and GE[®] Bottom-Freezer Refrigerators

The Ultimate in Refrigeration.™

Rethought. Reinvented. Revolutionized.





Rethought. Reinvented. Revolutionized.

GE Profile Arctica™ and GE® bottom-freezers are turning refrigeration upside down.



Thoughtful design and modern styling.

- **■** Gently **contoured doors with sculptured Profile** handles offer a dramatic, kitchen-enhancing look.
- **BrightSpace™** interior offers flexible storage and enhanced lighting for easy viewing of refrigerator contents.
- **ClearLook**[™] **gallon-door bins** and crispers enhance the overall appearance.



ClimateKeeper™ system—provides maximum freshness.

- **Upfront digital controls** with temperature readout are precise and easy to use.
- Multiple electronic sensors for more consistent temperature control.
- Innovative **multiflow air system** helps keep food fresh by maintaining even cooling.



Bottom-freezer convenience puts fresh food first.

- Fresh food compartment is uniquely configured to put favorite foods within convenient reach.
 - **–Slide-out, spillproof shelving system** simplifies loading, unloading and cleaning.
 - -Adjustable gallon-door storage offers added storage flexibility.
 - **-ShelfSaver** beverage rack provides convenient storage for a 12-pack, two egg cartons or a 9" x 13" casserole dish.
- **Multi-level Slide 'n Store™ system** includes three full-extension baskets, providing the ultimate in freezer storage flexibility.
- Integrated icemaker provides easy access to clean, fresh-tasting filtered ice.

Reature gallery.

Rethought. Reinvented. Revolutionized.



QuickSpace[™] shelf

Quickly slides out of the way to make room for tall items.



Slide-out, spillproof glass shelves

Simplify loading, unloading and cleaning.



Adjustable temperature deli drawer

Provides a convenient, temperature-controlled place for meats, cheeses and other favorite foods.



Adjustable ClearLook™ crispers

Provide the ideal storage environment for fruits and vegetables, with humidity controls and transparent fronts.



Fresh food first

Fresh food compartment offers full-access storage with full-width convenience.





Upfront electronic controls with digital temperature readout

Are precise and easy to use. Takes the guesswork out of selecting accurate temperatures



ONLY GE HAS IT!

ClimateKeeper™ system

Combines upfront electronic touch controls, multiple electronic sensors and a multiflow air system to keep temperatures consistent and help keep foods fresh.



ONLY GE HAS IT!

Contoured doors and sculptured handles

Gently contoured doors and GE handles offer a dramatic, kitchen-enhancing look.



with style and ease.




ShelfSaver[™] beverage rack

Provides convenient storage for a 12-pack, two egg cartons or a 9"x 13" casserole dish.



BrightSpace[™] interior

Offers flexible storage and GE Reveal™ lighting for easy viewing of refrigerator contents.





The inside story.

Rethought. Reinvented. Revolutionized.



Energy Star®-qualified

Higher energy efficiency means lower utility bills.



Deluxe Quiet Design

Significantly reduces operating noise, so the refrigerator doesn't intrude on dinner conversations.



NeverClean™ condenser

Condenser coils are encased and don't require cleaning in normal operating environments.



ONLY GE HAS IT!

FrostGuard™ technology

Reduces freezer burn by monitoring door openings and usage, defrosting only when needed.





ONLY GE HAS IT!

Multi-level Slide 'n Store™ system

Three full-extension baskets provides the ultimate usable freezer space. Each basket slides out independently of the other baskets, allowing easy loading and unloading.



ONLY GE HAS IT!

Integrated icemaker

Combines an icemaker and ice bin in one system to save space and hassle. The ice bin is integrated into the icemaker, not the freezer baskets, so cubes don't fall onto the freezer floor. It slides out with ease, providing ready access to ice.



GE SmartWater™ filtration

Provides clean, fresh-tasting filtered ice and has a slim, spacesaving design.

Dare to compare.

GE Profile Arctica™ and GE® bottom-freezer refrigerators.





The ultimate combination of food-preservation features.

Exclusive ClimateKeeper™ system

- Electronic controls with digital temperature readout are precise and easy to use.
- Multiple electronic sensors keep temperatures consistent and help preserve foods.
- Multiflow air tower distributes cool air evenly throughout the fresh food compartment.



Competitive comparison—Temperature Management

	GE Profile	Amana	KitchenAid	Kenmore	Samsung	Maytag
Controls	Electronic Touch	Rear/Manual	Electronic Touch	Electronic Touch	Electronic Touch	Rotary
Sensors	3 Electronic	2 Thermostats	2 Thermostats	2 Thermostats	2 Electronic	2 Thermostats
Variable Speed Fan	YES	No	No	No	Yes	No
Fresh Food Fan	YES	No	No	No	Yes	No
Air Tower	YES	No	No	No	No	No
Digital Temp. Read-Out	YES	No	No	No	Yes	No



Kitchen- and user-friendly design.

- Contoured doors and full-length, sculptured handles take bottom-freezer design way beyond the ordinary.
- ClearLook™ adjustable door bins hold gallon-size containers with style and ease.
- BrightSpace[™] interior uses GE Reveal[™] lighting to cast a clear, natural-looking glow throughout the refrigerator.

New GE Profile™ adjustable gallon door storage



Competitor only has small bottle storage



Competitive comparison								
	GE Profile	Amana	KitchenAid	Kenmore	Samsung	Maytag		
Adjustable gallon								
door storage	YES	No	No	No	No	No		
Contoured doors	YES	Yes	No	Yes	Yes	No		

New GE Profile $^{\text{\tiny M}}$ and GE $^{\text{\tiny 8}}$ bottom-freezers are turning refrigeration upside down.

Dare to compare.

GE Profile Arctica™ and GE® bottom-freezer refrigerators.



Multi-level Slide 'n Store™ system

- Three full-extension baskets maximize available storage space.
- Unique configuration allows easy access to all contents, without removing or rearranging items.
- Open wire design allows air movement and easy viewing of contents.
- Self-closing hinges automatically pull the drawer shut when it's within one inch of the closed position.

The ultimate in freezer storage flexibility.

Freezer Capacity and Flexibility Competitive comparison-**GE** 22 cu. ft. **GE** 20 cu. ft. Amana 22 cu. ft. Amana 19 cu. ft. Samsung 20 cu. ft. Samsung 18 cu. ft. Freezer Capacity 7.04 6.3 6.3 5.6 6.5 6.0 **Full-Extension Baskets** 3 (Drawers) 3 (Drawers) Ice Bucket Slides Ice Bucket Slides Integrated Integrated Out w/Basket Out w/Basket Twist Ice System Icemaker w/Drawei w/Drawer Twist Ice System

Show and tell.

GE Profile Arctica™ and GE® bottom-freezer refrigerators.



Integrated icemaker

- **Show** your customers how the innovative design increases space and convenience:
 - -Open the freezer door and point to the icemaker and ice bin.
 - -Pull out the ice bin to demonstrate how it puts cubes within convenient reach.
 - -Use an older model to show how the ice bin is typically attached to the freezer drawer, which means less space in the freezer compartment and more cubes on the floor.
- **Tell** your customers that the Integrated icemaker gives them convenient access to clean, filtered ice, without taking up much space.

Competition



All-in-one system gives consumers all the ice—and space—they need.

ottom-freezer refrigerators.

Rethought. Reinvented. Revolutionized.

All Models Include:

NeverClean™ condenser Deluxe Quiet Design Energy Star®-qualified



- Offered in 18 and 22 cu. ft. capacities
- Contoured doors (22 cu. ft. only)
- Upfront controls (22 cu. ft. only)
- Two split, one full-width glass shelves
- Clear snack pan
- Two clear crispers
- Three fixed door bins, two full-width with gallon storage (22 cu. ft. only)
- GE Reveal[™] lighting (22 cu. ft. only)
- Reversible doors
- Available in White on white, Bisque on bisque and Black on black



- Offered in 18, 20 and 22 cu. ft. capacities
- Contoured doors (20 and 22 cu. ft. only)
- Upfront illuminated controls (20 and 22 cu. ft. only)
- Four split, spillproof glass shelves
- Adjustable humidity crispers
- Four adjustable gallon door storage bins (20 and 22 cu. ft. only)
- One full-width, fixed gallon door bin
- GE Reveal[™] lighting (20 and 22 cu. ft. only)



GE Profile Arctica™ Bottom-Freezer "M" Series

- Offered in 20 and 22 cu. ft. capacities
- Contoured doors and sculptured handles
- Electronic controls with digital temperature readout
- **■** QuickSpace[™] shelf
- Four split spillproof, slide-out glass shelves
- **■** ShelfSaver[™] Beverage Rack
- **■** Exclusive ClimateKeeper[™] System
- **■** Three full-extension freezer baskets
- **■** ClearLook[™] adjustable gallon door bins
- Freezer drawer
- **■** Optional Integrated icemaker with GE SmartWater[™] filtration



GE Profile Arctica Bottom-Freezer "S" Series

- Offered in 20 and 22 cu. ft. capacities
- Sculptured Stainless look handles
- Stainless steel appearance

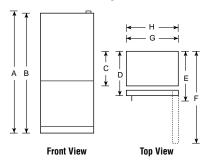
GE Profile $^{\scriptscriptstyle{\text{TM}}}$ and GE $^{\scriptscriptstyle{\text{\tiny{\$}}}}$ Bottom-Freezer Refrigerators

	GE Profile			GE			
	PDS22SBP PDS22SCP	PDS22MBP PDS22MCP	PDS20SBP PDS20SCP	PDS20MBP PDS20MCP	GBS22KBP	GBS22HBP GBS22HCP	GBS20KBP
Stainless steel model	•		•				
Capacity							
Total (cu. ft.)	22.2	22.2	19.5	19.5	22.3	22.3	19.5
Fresh food (cu. ft.)	15.21	15.21	13.21	13.21	15.21	15.22	13.21
Freezer (cu. ft.)	7.04	7.04	6.31	6.31	7.05	7.09	6.32
Shelf area (sq. ft.)	27.66	27.66	24.44	24.44	23.99	24.27	21.43
Fresh Food Features	Electrical track	Floring Color of	Floring Colonials	Electric Colonials	100 2 4 4	III	III. and a stand
Upfront temperature controls	Electronic touch	Electronic touch	Electronic touch	Electronic touch	Illuminated	Illuminated	Illuminated
Cabinet shelves	4 Glass	3 Glass	4 Glass				
Adjustable Slide-out	4 Split 2	4 Split 2	4 Split 2	4 Split 2	4 Split	2 Split, 1 F/W	4 Split
Spillproof	4	4	4	4	4		4
QuickSpace shelf	•	•	•	•	4		
ShelfSaver™ rack	•	•	•	•			
Vegetable/fruit crisper(s)	2 Adj. Humid.	2 Clear	2 Adj. Humid.				
Snack pan	Clear	Clear	Clear	Clear	Clear	Clear	Clear
Pivot-out pan removal system	•	•	•	•	- Gleai •	•	Oleai
ClearLook™ adjustable bins	4	4	4	4	4 opaque	_	4 opaque
Snugger™ clip	2	2	2	2	4 opaque		ι υραγαυ
Fixed door bins	1 F/W w/gal. storage	3 (2 F/W w/gal. storage)	1 F/W w/gal. storage				
Dairy compartment	•	•	•	•	•	• (21/11 11/gan otorago)	•
Interior light (GE Reveal™)	Dual	Dual	Dual	Dual	Dual	•	Dual
Quiet Design	Deluxe	Deluxe	Deluxe	Deluxe	Deluxe	Deluxe	Deluxe
Automatic moisture control	•	•	•	•	•	•	•
NeverClean™ condenser	•	•	•	•	•	•	•
ENERGY STAR®	•	•	•	•	•	•	•
Freezer Features							
	Opt. (IM4A) /	Opt. (IM4A) /	Opt. (IM4A) /	Opt. (IM4A) /		Opt. (IM4A)/	
Factory-installed icemaker	Integrated	Integrated	Integrated	Integrated	Opt. (IM4A)	Integrated	Opt. (IM4A)
GE SmartWater™ filtration	-/●	-/●	-/●	-/●			
Ice 'N Easy trays	2/-	2/-	2/-	2/-	2	2/-	2
Ice storage bin	•/-	● / -	•/-	● / -	•	•/-	•
Full slide-out wire basket(s)	2 FW/1 Split	2 FW/1 Split	2 FW/1 Split	2 FW/1 Split	1 F/W, 1/2 Split	1 F/W	1 F/W, 1/2 Split
Wire compartment shelves						1 F/W	
Door shelves					1 Split	1 Split	1 Split
Interior light (GE Reveal™)	•	•	•	•	•	•	•
Exterior							
Color(s) available*	SS	WW, CC, BB	SS	WW, CC, BB	WW, CC, BB	WW, CC, BB	WW, CC, BB
Door handle(s)	Sculptured	Color-Matched	Sculptured	Color-Matched	Color-Matched	Color-Matched	Color-Matched
Customer installed handles	•	•	•	•	•	•	•
Exterior design	Contoured Doors	Contoured Doors					
Door stops	•	•	•	•	•	•	•
Reversible doors		•		•	•	•	•
Choose left or right door opening	•	F	• ·	F	F	F	F
Adjustable rollers	Front	Front	Front	Front	Front	Front	Front
Weights & Dimensions	00.570	00.5/0			00.5/0	00.570	
Height to top of hinge (in.) A	68-5/8	68-5/8	68	68	68-5/8	68-5/8	68
Height to top of case (in.) B	67-7/8	67-7/8	67-1/4	67-1/4	67-7/8	67-7/8	67-1/4
Case depth without door (in.) C	28-1/4	28-1/4	28-1/4	28-1/4	28-1/4	28-1/4	28-1/4
Case depth less door handle (in.) D	31-3/4	31-3/4	31-3/4	31-3/4	31-3/4	31-3/4	31-3/4
Case depth with door handle (in.) E Depth w/fresh food door open 90° (in.) F	33-7/8 62	33-7/8 62	33-7/8 59	33-7/8 59	34-1/8 62	34-1/8 62	34-1/8 59
Width (in.) G	32-7/8	32-7/8	29-7/8	29-7/8	32-7/8	32-7/8	59 29-7/8
Width (in.) G Width with door open 90°	3Z-1/8	3Z-1/8	29-//8	29-1/8	32-1/8	3Z-1/8	29-7/8
	36-1/4	36-1/4	33-1/4	33-1/4	36-1/2	36-1/2	33-1/2
w/door handle (in) H		1/8	1/8	1/8	1/8	1/8	1/8
w/door handle (in.) H	1/8		1/0	1/0			
Air clearances Each side (in.)	1/8			1	1 1	1 1	1
Air clearances Each side (in.) Top (in.)	1	1	1	1	1	1	1
Air clearances Each side (in.)				1 1 265	1 1 287	1 1 287	1 1 265

^{*}Color(s) available: SS = Stainless steel, WW = White on white, CC = Bisque on bisque, BB = Black on black.

ALL MODELS AVAILABLE IN U.S. AND CANADA.

Bottom-Freezer Refrigerators





Total volume and shelf area are calculated by the Association of Home Appliance Manufacturers' standards.





Listed by Underwriters Laboratories

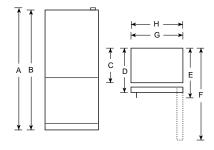
GE Bottom-Freezer Refrigerators

	GE						
	GDS18SCP	GDS18SBP	GDS18LBP	GBS18KBP	GBS18HBP		
Stainless steel model	•	•		3			
Capacity							
Total (cu. ft.)	18.1	18.1	18.1	18.1	18.1		
Fresh food (cu. ft.)	13.44	13.44	13.44	13.44	13.44		
Freezer (cu. ft.)	4.64	4.64	4.64	4.64	4.64		
Shelf area (sq. ft.)	21.0	21.0	21.0	22.2	22.2		
Fresh Food Features							
Brita® Filtered Water Door Module	•	•	•				
Rear controls	•	•	•	•	•		
Cabinet shelves	4 Glass	4 Glass	4 Glass	4 Glass	3 Glass		
Adjustable	4 Split	4 Split	4 Split	4 Split	2 Split, 1 F/W		
Slide-out	2	2	2	1 Opin	Z Opiit, 11/VV		
Spillproof	4	4	4	4			
ShelfSaver™ rack	•	•	•	4			
Vegetable/fruit crisper(s)	2 Adj. Humid.	2 Adj. Humid.	2 Adj. Humid.	2 Adj. Humid.	2 Clear		
Snack pan	Clear	Clear	Clear	Clear	Clear		
Pivot-out pan removal system	Slide over, slide out	Slide over, slide out	Slide over, slide out	Slide over, slide out	Slide over, slide out		
Adjustable gallon door bins	3	3	3	4	Jilue Over, Slide Out		
Snugger™ clip	2	2	2	4			
Shugger clip	1 F/W	1 F/W	1 F/W	1 F/W	2 F/W		
Fixed door bins	w/gal. storage	w/gal. storage	w/gal. storage	w/gal. storage	w/gal. storage		
Dairy compartment	w/gai. Storage	w/yai. Storage	w/yai. Storage	w/gai. Storage	w/gai. Storage		
Interior light	Dual	Dual	Dual	Dual	Dual		
Quiet Design	Deluxe	Deluxe	Deluxe	Deluxe	Deluxe		
Automatic moisture control	•	•	•	•	•		
NeverClean™ condenser	•	•	•	•	•		
ENERGY STAR®	•	•	•	•	•		
Freezer Features							
Factory-installed icemaker	•	Opt. (IM4A)	Opt. (IM4A)	Opt. (IM4A)	Opt. (IM4A)		
Ice 'N Easy trays		2	2	2	2		
Ice storage bin		•	•	•	•		
Full slide-out wire basket(s)	1 F/W, 1 Split	1 F/W, 2 Split	1 F/W, 2 Split	1 F/W	1 F/W		
Wire compartment shelves				1 F/W	1 F/W		
Interior light	•	•	•	•	•		
Exterior							
Color(s) available*	SS	SS	WW, CC, BB	WW, CC	WW, CC, BB		
Door handle(s)	Stainless steel tubular	Stainless steel tubular	Color-Matched	Color-Matched	Color-Matched		
Exterior design	Rounded Doors	Rounded Doors	Rounded Doors	Rounded Doors	Rounded Doors		
Door stops	•	•	•	•	•		
Reversible doors			•	•	•		
Choose left or right door opening	•	•					
Adjustable rollers	Front	Front	Front	Front	Front		
Weights & Dimensions							
Height to top of hinge (in.) A	66-1/4	66-1/4	66-1/4	66-1/4	66-1/4		
Height to top of case (in.) B	65-3/4	65-3/4	65-3/4	65-3/4	65-3/4		
Case depth without door (in.) C	25-1/4	25-1/4	25-1/4	25-1/4	25-1/4		
Case depth less door handle (in.) D	28	28	28	28	28		
Case depth with door handle (in.) E	30-3/8	30-3/8	30-3/8	30-3/8	30-3/8		
Depth w/fresh food door open 90° (in.) F	57-3/4	57-3/4	57-3/4	57-3/4	57-3/4		
Width (in.) G	31	31	31	31	31		
Width with door open 90°	31	UI I	υI	31	31		
w/door handle (in.) H	33-1/2	33-1/2	33-5/8	33-5/8	33-5/8		
Air clearances Each side (in.)	0	0	0	0	0		
Top (in.)	1	1	1	1	1		
Back (in.)	1/2 257	1/2 257	1/2 257	1/2 257	1/2 262		
Approx. shipping weight (lbs.)	25/			201			
*Color(a) available: CC Stainless steel WWW		Diagua an biagua DD D	- 120V, 60Hz, 15Amps				

^{*}Color(s) available: SS = Stainless steel, WW = White on white, CC = Bisque on bisque, BB = Black on black.

ALL MODELS AVAILABLE IN U.S. AND CANADA.

Bottom-Freezer Refrigerators





Total volume and shelf area are calculated by the Association of Home Appliance Manufacturers' standards.





Listed by Underwriters Laboratories

ew GE Profile Arctica[™] and GE[®] bottom-freezer refrigerators are turning refrigeration upside down.



A design for every kitchen. A place for everything.

- Interior design makes versatile use of every inch of storage space.
 - -Slide-out, spillproof shelves and adjustable bins offer more flexibility, while making cleanup less time-consuming.
 - -Multi-level Slide-n-Store[™] system includes three full-extension baskets for complete storage convenience.
- GE Reveal[™] lighting casts a clear, natural-looking glow throughout the refrigerator.



Exclusive ClimateKeeper™ system

- Exclusive ClimateKeeper[™] system combines three elements to deliver excellent temperature management:
 - -Upfront digital controls are precise and easy to use.
 - -More electronic sensors than competitors' systems for more consistent temperature control.
 - Multiflow air system includes more vents for even cooling, everywhere.



Easy access to filtered ice.

- Innovative, new ice system integrates an icemaker and ice bin all in one.
- Slide-out ice bin provides easy access to clean, fresh-tasting filtered cubes.



A Century of Quality and Innovation

For more than a century, GE has been committed to producing innovative products that change the way people live. The result of thorough research and rigorous testing, GE appliances are designed for years of dependable performance.

Today, the GE tradition of quality and innovation continues.



GE Appliances

Before purchasing an ENERGY STAR®-qualified appliance, read important information about its estimated annual energy consumption or energy efficiency rating that is available from your retailer or at GEAppliances.com.

GE has a policy of continuous improvement of its products and reserves the right to change materials and specifications without notice.

© 2003 General Electric Company Pub. No. 2-X063-2 PC37015