PT9800SH

GE Profile[™] 30" Combination Double Wall Oven with Convection and Advantium® Technology

DIMENSIONS AND INSTALLATION INFORMATION

NOTE: Cabinets installed adjacent to wall ovens must have an adhesion spec of at least a 194°F temperature rating.

INSTALLATION INFORMATION:

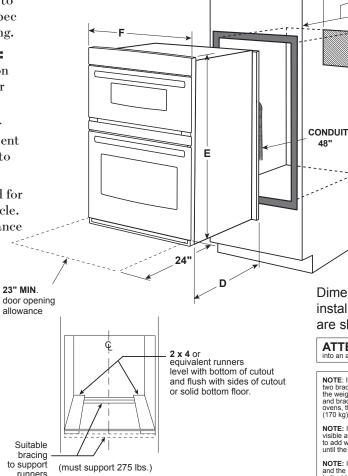
Before installing, consult installation instructions packed with product for current dimensional data.

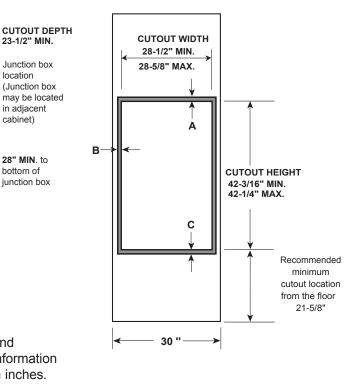
Door handle protrudes 3" from door face. Cabinets and drawers on adjacent 45° and 90° walls should be placed to avoid interference with the handle.

Electric wall ovens are not approved for installation with a plug and receptacle. They must be hard wired in accordance with installation instructions.

NOTE: These ovens are not approved for stackable or side-by-side installations.

KW RATING		
240V	7.2	
208V	5.4	
BREAKER SIZE		
240V	30 Amps	
208V	30 Amps	





ATTENTION INSTALLER: All electric wall ovens must be hard-wired (direct-wired)

NOTE: If the cabinet does not have a solid bottom two braces or runners must be installed to support the weight of the oven. For single ovens, the runners and braces must support 200 lbs (91 kg). For double ovens, the runners and braces must support 375 lbs

Dimension and

installation information

are shown in inches.

9-1/2" MAX. RIGHT SIDE ONLY

23-1/2" MIN.

Junction box

(Junction box

in adjacent

28" MIN. to bottom of

iunction box

cabinet)

location

NOTE: If marks, blemishes or the cutout opening are visible above the installed oven, it may be necessary to add wood shims under the runners and front trim until the marks or opening are covered.

NOTE: If the cabinet does not have a front frame and the sides are less than 3/4" (1.9 cm) thick, shim both sides equally to establish the cutout width

CABINET	30"
A –Overlap of oven at top of cutout	1"
B –Overlap of oven over side of edges of cutout	3/4"
C –Overlap of oven at bottom of cutout	1"
OVEN	
D –Install depth	23-1/2"
E –Overall height with trim	42-3/8"
F -Overall width	29-3/4"









PT9800

PT9800SH

GE Profile $^{\text{\tiny{M}}}$ 30" Combination Double Wall Oven with Convection and Advantium Technology

FEATURES AND BENEFITS

Speedcook oven 120V (upper oven)

No preheat options

True European Convection (lower oven)

Multiple cooking functions

Over 175 preprogrammed menu selections (upper oven)

Self-clean with Steam Clean option (lower oven)

Never-scrub, heavy-duty roller racks (lower oven)

Glass touch controls


10-pass bake element (lower oven)

8-pass broil element (lower oven)

Fit Guarantee

Model PT9800SHSS - Stainless steel





GUARANTEED FIT

Replacing a similar wall oven from GE or another brand? GE wall ovens are guaranteed for an exact fit to make replacement easy

Visit geappliances.com for more info