GE Countertop Microwaves Rated Number One*



A microwave for every kitchen.



We bring good things to life.

The GE Convection/Microwave Oven, two-oven cooking flexibility from a single oven cavity.



...and combines the ability to brown and crisp meats and poultry through fan-driven convection capability!

- Prepare delicious foods faster.
- Brown, bake, crisp what you expect from your conventional oven.
- The perfect solution when you need to prepare multiple dishes it's like having an extra oven.

Discover the added speed, quality, and convenience a GE Convection/Microwave oven brings to any kitchen.



Customize your kitchen with built-in microwave options...

A countertop microwave oven built-in with a trim kit.



Or a microwave wall oven.

Custom built-in microwave choices give any kitchen an upscale appearance.

- Unique and attractive design options.
- Wide variety of colors, including stainless steel.
- Save valuable counter space and add to the value and appearance of your kitchen.
- Create your own dream kitchen.

See pages 4 and 10 for a complete listing of microwave wall ovens and trim kits.



GE Profile Performance[™]/Profile[™] Microwave Wall Ovens

These models include • 1.0 cu. ft. oven cavity • 800 watts* • Express Cook • Sensor Cooking Controls for Popcorn, Reheat,

Beverage and Cook pads Note: bold = feature upgrade from previous model



Convection/ Microwave Wall Ovens provide a true built-in appearance. JEB1095 and JEB1055 now fit a 27" or 30" cutout. A trim kit (included with all models) enables the unit to be adapted to a 30" width. The models are available in classic white and black. There is also a stainless steel model available in the GE Profile Performance Series."



Sensor Controls take the guesswork out of cooking.



Convection cooking produces brown exteriors and moist interiors.

Sensor Microwave/Convection



GE Profile Performance Series™ 30" or 27" Convection Microwave Wall Oven

JEB1095SB Stainless steel

- Convection Cooking
- Combination Roast (probe)
- Combination Cooking

JEB1095WB White on white (not shown)

JEB1095BB Black on black (not shown)

Sensor Microwave



GE Profile[™] 30" or 27" Microwave Wall Oven

JEB1055WB White on white

• Auto Roast (probe)

JEB1055BB Black on black (not shown)



JEB1055WB control panel

GE Profile Performance[™] Countertop: Convection/Microwave

These models include • 1.3 cu. ft. oven cavity • 850 watts* • Sensor Cooking Controls for Popcorn, Reheat, Beverage and Cook pads • Turntable • Time Cook I & II • Combination Cook • Combination Roast • Convection Cook • 10 power levels • SmartRack • Auto Defrost • Time Defrost • Kitchen Timer • Delay Start • Express Cook • Deluxe Cookbook



Convection Cooking produces golden brown exteriors and moist interiors.



Combination Cooking combines microwave and convection cooking.



GE Profile Performance Series™ Microwave/Convection Countertop **JE1390WA** White on white



Model shown with trim kit**



The SmartRack provides two levels of convection cooking.



GE Profile Performance Series™ Microwave/Convection Countertop JE1390GA Black with greystone case



Model shown on countertop

[&]quot;Optional Trim Kit
Custom trim kits available in both
27" and 30" configurations at an
additional cost. See page 11 to
complete installation.

^{*} IEC-705 Test Procedure

GE Profile[™] Countertop: Sensor Microwaves

These models include • Scrolling Display • Sensor Cooking Controls for Popcorn, Beverage, Reheat, Vegetable, Potato and Chicken/Fish pads • Time Cook I & II • Auto Defrost/Time Defrost • Express Cook • Add 30 Seconds • 10 power levels • Instant On Controls • Timer On/Off • Child Lock-Out • Delay Start • Reminder • Cooking Complete Reminder • Variable Beeper Volume Note: bold = feature upgrade from previous model



Sensor Controls take the guesswork out of cooking.



The Scrolling Display is easy to read and a helpful cooking guide.



GE Profile™

Sensor Countertop

JE1860SB Stainless steel

• Extra-large 1.8 cu. ft. oven cavity • 1100 watts* • Turntable On/Off

JE1860WB White on white (not shown)

JE1860CB Bisque (not shown)

JE1860GB Black with greystone case (not shown)





GE Profile[™]

Sensor Countertop

JE1660WB White on white

• Full-size 1.6 cu. ft. oven cavity • 1100 watts* • Turntable • Optional trim kit available** **JE1660GB** Black with greystone case (not shown)

^{*}Optional Trim Kit Custom trim kits available in both 27" and 30" configurations at an additional cost. See page 11 to complete installation.

^{*} IEC-705 Test Procedure

GE Profile[™] Countertop: Sensor Microwaves

These models include • Scrolling Display • Sensor Cooking Controls for Popcorn, Beverage, Reheat, Vegetable, Potato and Chicken/Fish pads • Time Cook I & II • Auto Defrost/Time Defrost • Express Cook • Add 30 Seconds • 10 power levels • Instant On Controls • Timer On/Off • Child Lock-Out • Delay Start • Reminder • Cooking Complete Reminder • Variable Beeper Volume Note: bold = feature upgrade from previous model





GE Profile[™] Sensor Countertop

JE1360WB White on white

• Family-size 1.3 cu. ft. oven cavity • 1100 watts* • Turntable

JE1360GB Black with greystone case (not shown)





GE Profile™

Sensor Countertop

JE1060GB Black with greystone case

• Family-size 1.0 cu. ft. oven cavity • 1100 watts* • Turntable

JE1060WB White on white (not shown)

GE Countertop: Convenience Control Microwave Ovens

These models include • Convenience Cooking Controls for Popcorn, Beverage, Reheat, Snacks and Cook Pads • Turntable

• Time Cook I & II • Auto Defrost • Time Defrost • Express Cook • Kitchen Timer • Child Lock-Out

Note: bold = feature upgrade from previous model







Convenience Countertop

JE1840WB White on white

- Extra-large 1.8 cu. ft. oven cavity
- 1100 watts* Optional trim kit available**

JE1840GB Black with greystone case (not shown)





GE

Convenience Countertop

JE1640GB Black with greystone case

- Full-size 1.6 cu. ft. oven cavity 1100 watts*
- Optional trim kit available**

JE1640AB Almond on almond (not shown)

JE1640WB White on white (not shown)







Convenience Countertop

JE1340GB Black with greystone case

• Family-size 1.3 cu. ft. oven cavity • 1100 watts*

JE1340WB White on white (not shown)









GE

Convenience Countertop

JE1040WB White on white

• Mid-size 1.0 cu. ft. oven cavity • 1100 watts*

JE1040GB Black with greystone case (not shown)

GE

Convenience Countertop

JE740WY White on white

- Compact .7 cu. ft. oven cavity 700 watts*
- Optional undercabinet mounting kit available[†]

JE740GY Black with greystone case (not shown)

- **Optional Trim Kit
- Custom trim kits available in both 27" and 30" configurations at an additional cost. See page 11 to complete installation.
- [†] Undercabinet Mounting Kit

Noted microwave ovens can easily be mounted below your cabinetry, freeing up valuable counter space. A mounting template provides all the necessary measurements for installation on practically any wood or metal cabinets.

* IEC-705 Test Procedure

GE Countertop Microwave Ovens

Note: bold = feature upgrade from previous model





GE

Convenience Countertop

JE835WW White on white

• Mid-size .8 cu. ft. oven cavity • 800 watts* • Convenience Controls for Baked Potato, Vegetables, Dinner Plate, Popcorn, Beverage, Frozen Pizza and Soup Pads • Time Preference





GE

Convenience Countertop

JE635WW White on white

- Compact .6 cu. ft. oven cavity 600 watts* Convenience Cooking Controls for Baked Potato, Vegetables, Dinner Plate, Frozen Pizza, Popcorn and Beverage Pads • Instant On controls • Auto Defrost
- Auto Start Electronic Digital Display with Clock Child Lock-Out









GE

Countertop

JE520BW Black with greystone case

- Subcompact .5 cu. ft. oven cavity 600 watts* Turntable
- Electronic touch controls with electronic digital display and clock
- Time Cook Time Defrost Cooking Complete Reminder
- 10 power levels Optional undercabinet mounting kit available

JE520WC White on white (not shown)







GE

Countertop

JE710BA Black with greystone case

- Compact .7 cu. ft. oven cavity 600 watts* Turntable
- 15-minute timer Optional undercabinet mounting kit available

GE

Countertop

JE510BW Black with greystone case

- Subcompact .5 cu. ft. oven cavity
- 600 watts* Turntable 15-minute timer • Optional undercabinet mounting kit available†

JE510WC White on white (not shown)

[†] Undercabinet Mounting Kit

Noted microwave ovens can easily be mounted below your cabinetry, freeing up valuable counter space. A mounting template provides all the necessary measurements for installation on practically any wood or metal cabinets.

* IEC-705 Test Procedure

GE Spacemaker II[™] Microwave Ovens

These models include • Mid-size .9 cu. ft. oven cavity • 800 watts* • Delay/Start Reminder • Auto Defrost/Time Defrost

• Time Cook I & II • Express Cook • Instant On Controls • Add 30 seconds • Designed to fit under cabinetry and free up countertop space Note: bold = feature upgrade from previous model



JEM31GA Control Panel Shown

Optional Trim Kit Custom trim kits available in both 27" and 30" configurations at an additional cost. See page 11 to complete installation.

GE Profile™

Sensor Countertop

JEM31SA Stainless steel

• Sensor Cooking Controls for Popcorn, Beverage, Reheat, Chicken/Fish, Potato and Vegetable pads • Beeper Volume • Optional undercabinet mounting kit available

JEM31WA White on white (not shown)

JEM31GA Black with greystone case (not shown)



AUTO DEFROST

[†] Undercabinet Mounting Kit Noted microwave ovens can Noted microwave ovens can easily be mounted below your cabinetry, freeing up valuable counter space. A mounting template provides all the necessary measurements for installation on practically any wood or metal cabinets.

Model shown with undercabinet mounting kit

Convenience Countertop

JEM25WY White on white

 \bullet Convenience Cooking Controls for Popcorn, Beverage, Reheat, Snacks and Cook Pads \bullet Sound On/Off \bullet Optional trim kit available**

• Optional undercabinet mounting kit available

JEM25GY Black with greystone case (not shown)

GE

GE Countertop Microwave Oven Optional Trim Kits



30" Deluxe Trim Kit For 1.8 Cu.Ft. Microwave Ovens

(For models JE1860 and JE1840)

This trim kit allows for built-in installation of the 1.8 countertop microwave oven in a wall or cabinet alone, or over a GE 30" single electric wall oven as shown.

JX1830SB - Stainless Steel, JX1830WB - White, JX1830CB - Bisque, JX1830BB - Black

27" Deluxe Trim Kit For 1.8 Cu.Ft. Microwave Ovens (not shown) (For models JE1860 and JE1840)

The 27" deluxe trim kit allows a 1.8 countertop microwave oven to be built into a wall or cabinet alone, or over a GE 27" single electric wall oven for a complete one-piece built-in integrated appearance.

27" Deluxe Trim Kits

JX1827SB - Stainless Steel, JX1827WB - White, JX1827CB - Bisque, JX1827BB - Black



30" Deluxe Trim Kit For 1.6 Cu.Ft. Microwave Ovens

(For models JE1660 and JE1640)

This trim kit allows for built-in installation of the 1.6 countertop microwave oven in a wall, cabinet alone, or over a GE 30" single electric wall oven as shown.

JX1530MWW - White, JX1530MAW - Almond, JX1530MBW - Black

27" Deluxe Accessory Trim Kit For 1.6 Cu.Ft. Microwave Ovens (not shown) (For models JE1660 and JE1640)

The 27" deluxe trim kit allows a 1.6 countertop microwave oven to be built into a wall or cabinet alone. or over a GE 27" single electric wall oven for a complete one-piece built-in integrated appearance.

27" Deluxe Trim Kits

JX1527MWW - White, JX1527MAW - Almond, JX1527MBW - Black



Deluxe Trim Kits For 1.3 Cu.Ft. GE Profile Performance[™] **Microwave Ovens**

(For model JE1390)

Built-in trim kits allow installation in a wall, cabinet alone or over a GE 30" or 27" single electric wall oven. Use a convection wall oven under these convection microwave ovens for a complete convection cooking center.

30" Deluxe Trim Kits

JX1330MWV - White, JX1330MBV - Black

27" Deluxe Trim Kits

JX1327MWV - White, JX1327MBV - Black



Built-In Trim Kit For .9 Cu.Ft. Microwave Ovens

(For models JEM31 and JEM25)

For a custom built-in appearance, this kit allows built-in installation of the Spacemaker II[™] microwave oven into a wall or cabinet alone.

JX827SS - Stainless Steel Trim Kits, JX827WN - White Trim Kits, JX827BN – Black Trim Kits



Hanging Kit For .5, .7 And .9 Cu.Ft. Microwave Ovens

(For models JE510, JE520, JE710, JE740, JEM25, JEM31)

The hanging kit allows installation under a cabinet.

Hanging Kit 4-A019

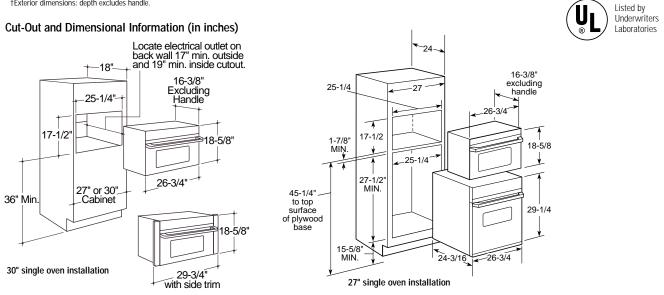
Built-In Microwave Ovens

		GE Profile Performance	e Series [™]		GE Profile [™]	
		Microwave/Convection O	ven		Microwave Oven	
		JEB1095SB	JEB1095WB	JEB1095BB	JEB1055WB	JEB1055BB
Capacity						
Oven cavity (cu. ft.)		1.0	1.0	1.0	1.0	1.0
Features				•		
Watts (IEC-705 Test	Procedure)	800	800	800	800	800
Electronic Touch Cor		•	•	•	•	•
Electronic digital disp		—	•	•	+ •	•
Beverage	nay wiclock	Sensor	Sensor	Sensor	Sensor	Sensor
Cook		Sensor	Sensor	Sensor	Sensor	Sensor
Popcorn		Sensor	Sensor	Sensor	Sensor	Sensor
Reheat		Sensor	Sensor	Sensor	Sensor	Sensor
Convection Cook		•	•	•	3611361	Consor
Combination Cook		•	•	•		
Combination Roast (Probe)	—	•	•		
Express Cook	11000)	<u> </u>	•	•	•	•
Instant On Controls		•	•	•	+ •	•
Time Cook		1 & II	181	1811	1811	1&11
Add 30 Seconds		•	•	•	•	•
Temp Cook/Hold (Pro	nhe)	•	•	•	+ •	•
Auto Roast (Probe)	000)				+ ·	•
Auto Defrost/Time De	efrost	•	•	•	+ ·	•
Power levels	511 051	10	10	10	10	10
Delay/Start Reminder	r	•	•	•	•	•
Minute Pad		<u> </u>	•	•	+ ·	•
Program cooking		5 Stage	5 Stage	5 Stage	5 Stage	5 Stage
Kitchen timer		99-M./99-S. Digital	99-M./99-S. Digital	99-M./99-S. Digital	99-M./99-S. Digital	99-M./99-S. Digital
Variable Beeper Volu	me	•	•	•	•	•
Cooking Complete Re		•	•	•	•	•
Appearance		-	-	_	-	-
Color appearance*		SS	WW	BB	WW	BB
Designer-style handle	2	•	•	 ●	• vvvv	 ●
Weights & Dimensi		2.				
Approx. shipping wt.	`	84	84	84	75	75
WxHxD	Cavity	*		18x8-3/16x11-1/2 —		
(in inches)	Exterior†	•		26-3/4x18-5/8x16-3/8		
Power/Ratings						
2450 Frequency (MH		•	•	•	•	•
Electrical input	Watts	1450	1450	1450	1450	1450
@ 120V	Amperage	13.0	13.0	13.0	13.0	13.0
Accessory						
Deluxe cookbook		•	•	•	•	•
Wire oven rack		•	•	•	•	•
30" trim kit (included)	•	•	•	•	•
Warranty						
Full One-Year In-Hon	ne Warranty**	•	•	•	•	•
Limited Nine-Year	no vvarianty					
Magnetron Warranty** (10 years total)		•	•	•		•

^{*}SS = Stainless steel, WW = White on white, BB = Black on black.

*See written warranty for details.

†Exterior dimensions: depth excludes handle.



This information is not intended to be used for installing unit described. Before installing, consult installation instructions packed with product/kit for current dimensional data.

Countertop Microwave Ovens

	GE Profile Performance Series™	GE Profile™	GE	GE Profile™	GE	GE Profile™	GE	GE Profile™	GE	
	Microwave/	Extra-large		Full-size		Family-size		Mid-size		Compact
	Convection JE1390WA	JE1860SB JE1860WB JE1860CB	JE1840WB	JE1660WB	<u>JE1640WB</u> JE1640AB	JE1360WB	JE1340WB	JE1060WB	JE1040WB	JE740WY
	JE1390GA	JE1860GB	JE1840GB	JE1660GB	JE1640GB	JE1360GB	JE1340GB	JE1060GB	JE1040GB	JE740GY
Capacity										
Oven cavity (cu. ft.)	1.3	1.8	1.8	1.6	1.6	1.3	1.3	1.0	1.0	.7
Features	050	1100	1100	1100	1100	1100	1100	1100	1100	700
Watts (IEC-705 Test Procedure) Electronic Touch Controls	850 •	1100	1100 •	1100 •	1100	1100 •	1100	1100 •	1100	700 •
Scrolling Display with Help Pad		•		•	_ <u> </u>	•	<u> </u>	.	├	
Demo Mode		•		•		•		•		
Electronic digital display w/clock	•	•	•	•	•	•	•	•	•	•
Display On/Off Beverage Pad	● Sensor	Sensor	•	Sensor	•	Sensor	•	Sensor	•	•
Cook Pad	Sensor	301301	•	301301	•	301301	-	301301	.	•
Chicken/Fish Pad		Sensor		Sensor		Sensor		Sensor		
Potato Pad		Sensor		Sensor		Sensor		Sensor		
Vegetable Pad	Concor	Sensor Sensor		Sensor Sensor		Sensor		Sensor		
Popcorn Pad Reheat Pad	Sensor Sensor	Sensor	•	Sensor	•	Sensor Sensor	•	Sensor Sensor		•
Snacks Pad	22.1001	22.100	•	22.1001	•	22.1001	•	22.1001	•	•
Convection Cook	•									
Combination Cook	•		ļ					ļ		<u> </u>
Combination Roast Express Cook	•		•	•	•	•	•		•	•
Instant On Controls	•	 				•				-
Time Cook	1 & 11	1 & 11	1 & 11	1 & 11	1 & 11	1 & 11	1 & 11	1 & 11	1 & 11	1 & 11
Add 30 Seconds	•	•	•	•	•	•	•	•	•	•
Temp Cook/Hold (probe) Auto Defrost	•		<u> </u>				—			•
Time Defrost	•		•	•	•	•		•		•
Power levels	10	10	10	10	10	10	10	10	10	10
SmartRack	•									
Turntable	•	•	•	•	•	•	•	•	•	•
Turntable On/Off Kitchen timer	99-M./99-S.	Timer On/Off	99-M./99-S.	Timer On/Off	99-M./99-S.	Timer On/Off	99-M./99-S.	Timer On/Off	99-M./99-S.	99-M./99-S.
Delay Start/Reminder	77-IVI./77-3.	•	77-IVI./77-3. ●	•	99-IVI./99-3. ●	•	97-IVI./97-3.	•	+7-1VI./77-3. ●	77-IVI./77-3. ●
Sound On/Off	•		•		•	-	•		•	•
Variable Beeper Control		•		•		•		•		
Cooking Complete Reminder Child lock out	•		•	•	•	•				•
Appearance	•	_		_			_	_	_	
пррешине		SS								
		<u>ww</u>		l	<u>ww</u>					
Color appearance*	WW BB	CC BB	WW BB	WW BB	AA BB	WW BB	WW BB	WW BB	<u>ww</u>	WW BB
color appearance	ВВ	1		- DD	00	DD	00		■ RR	
		Greystone							BB	ВВ
		Greystone White			White					
Case color	<u>White</u> Grevstone	White Bisque	White Grevstone	White Grevstone	<u>Almond</u>	<u>White</u> Grevstone	White Grevstone	White Grevstone	<u>White</u>	<u>White</u>
Case color	<u>White</u> Greystone	White Bisque Greystone Stainless Steel	<u>White</u> Greystone	<u>White</u> Greystone	Almond Greystone	<u>White</u> Greystone	<u>White</u> Greystone	<u>White</u> Greystone		
Case color	Greystone	White Bisque Greystone Stainless Steel White	Greystone	Greystone	Almond Greystone White	Greystone	Greystone	Greystone	<u>White</u> Greystone	White Greystone
	Greystone White	White Bisque Greystone Stainless Steel White Bisque	Greystone White	Greystone White	Almond Greystone White Almond	Greystone White	Greystone White	Greystone White	White Greystone White	White Greystone White
Door color	Greystone	White Bisque Greystone Stainless Steel White	Greystone	Greystone	Almond Greystone White	Greystone	Greystone	Greystone	<u>White</u> Greystone	White Greystone
	Greystone White	White Bisque Greystone Stainless Steel White Bisque Black	Greystone White Black 48	Greystone White	Almond Greystone White Almond	Greystone White	Greystone White	Greystone White	White Greystone White	White Greystone White Black
Door color Weights & Dimensions Approx. shipping wt. (lbs.)	Greystone White Black 64 14-1/2 x 10-1/8	White Bisque Greystone Stainless Steel White Bisque Black 48 17-1/16 x 9-3/4	White Black 48 17-1/16 x 10-3/8	Greystone White Black 50	Almond Greystone White Almond Black	Greystone White Black	Greystone <u>White</u> Black	Greystone White Black	White Greystone White Black	White Greystone White Black 33 12-1/16 x 7-11/16
Door color Weights & Dimensions Approx. shipping wt. (lbs.) Cavity	Greystone White Black 64 14-1/2 x 10-1/8 x 14-1/2	White Bisque Greystone Stainless Steel White Bisque Black 48 17-1/16 x 9-3/4 x 18-3/8	White Black 48 17-1/16 x 10-3/8 x 18-3/8	White Black 50 16-1/2 x 9-23	Almond Greystone White Almond Black 50 3/32 x 16-27/32	White Black 42 14-3/4 x	White Black 42 9-1/4 x 16	White Black 43 13-11/16 x 8-	White Greystone White Black 39 1/2 x 14-15/16	White Greystone White Black 33 12-1/16 x 7-11/16 x 12-1/16
Door color Weights & Dimensions Approx. shipping wt. (lbs.)	Greystone White Black 64 14-1/2 x 10-1/8	White Bisque Greystone Stainless Steel White Bisque Black 48 17-1/16 x 9-3/4 x 18-3/8	White Black 48 17-1/16 x 10-3/8	White Black 50 16-1/2 x 9-23	Almond Greystone White Almond Black	White Black 42 14-3/4 x	Greystone White Black 42	White Black 43 13-11/16 x 8-	White Greystone White Black	White Greystone White Black 33 12-1/16 x 7-11/16
Door color Weights & Dimensions Approx. shipping wt. (lbs.) Cavity WxHxD	Greystone White Black 64 14-1/2 x 10-1/8 x 14-1/2 22-1/4 x 14-7/8	White Bisque Greystone Stainless Steel White Bisque Black 48 17-1/16 x 9-3/4 x 18-3/8	White Black 48 17-1/16 x 10-3/8 x 18-3/8	White Black 50 16-1/2 x 9-23	Almond Greystone White Almond Black 50 3/32 x 16-27/32	White Black 42 14-3/4 x	White Black 42 9-1/4 x 16	White Black 43 13-11/16 x 8-	White Greystone White Black 39 1/2 x 14-15/16	White Greystone White Black 33 12-1/16 x 7-11/16 x 12-1/16 19-1/4 x 10-13/16
Door color Weights & Dimensions Approx. shipping wt. (lbs.) Cavity WxHxD (in inches) Exterior† Power/Ratings 2450 Frequency (MHz)	Greystone White Black 64 14-1/2 x 10-1/8	White Bisque Greystone Stainless Steel White Bisque Black 48 17-1/16 x 9-3/4 x 18-3/8 23-7/8 x 13-1	White Black 48 17-1/16 x 10-3/8 x 18-3/8 //2 x 18-13/16	White Black 50 16-1/2 x 9-23 23-21/32 x 13-	Almond Greystone White Almond Black 50 //32 x 16-27/32 -5/16 x 18-5/16	White Black 42 14-3/4 x 21-7/8 x 12-	White Black 42 9-1/4 x 16 5/8 x 17-1/4	White Black 43 13-11/16 x 8- 20-1/2 x 11-	White Greystone White Black 39 1/2 x 14-15/16 -7/8 x 15-7/8	White Greystone White Black 33 12-1/16 x 7-11/16 x 12-1/16 19-1/4 x 10-13/16 x 13-9/16
Door color Weights & Dimensions Approx. shipping wt. (lbs.) Cavity WxHxD (in inches) Exterior† Power/Ratings 2450 Frequency (MHz) Electric Watts	Greystone White Black 64 14-1/2 x 10-1/8 x 14-1/2 22-1/4 x 14-7/8 x 19-7/8	White Bisque Greystone Stainless Steel White Bisque Black 48 17-1/16 x 9-3/4 x 18-3/8 23-7/8 x 13-1	White Black 48 17-1/16 x 10-3/8 x 18-3/8 1/2 x 18-13/16 ■ 1550	White Black 50 16-1/2 x 9-23 23-21/32 x 13-	Almond Greystone White Almond Black 50 3/32 x 16-27/32 -5/16 x 18-5/16	White Black 42 14-3/4 x 21-7/8 x 12- 1550	### Greystone White Black 42 9-1/4 x 16 5/8 x 17-1/4 ■ 1550	White Black 43 13-11/16 x 8- 20-1/2 x 11-	White Greystone White Black 39 1/2 x 14-15/16 -7/8 x 15-7/8	White Greystone White Black 33 12-1/16 x 7-11/16 x 12-1/16 19-1/4 x 10-13/16 x 13-9/16
Door color Weights & Dimensions Approx. shipping wt. (lbs.) Cavity WxHxD (in inches) Exterior† Power/Ratings 2450 Frequency (MHz) Electric Watts input @ 120V Amperage	Greystone White Black 64 14-1/2 x 10-1/8	White Bisque Greystone Stainless Steel White Bisque Black 48 17-1/16 x 9-3/4 x 18-3/8 23-7/8 x 13-1	White Black 48 17-1/16 x 10-3/8 x 18-3/8 //2 x 18-13/16	White Black 50 16-1/2 x 9-23 23-21/32 x 13-	Almond Greystone White Almond Black 50 //32 x 16-27/32 -5/16 x 18-5/16	White Black 42 14-3/4 x 21-7/8 x 12-	White Black 42 9-1/4 x 16 5/8 x 17-1/4	White Black 43 13-11/16 x 8- 20-1/2 x 11-	White Greystone White Black 39 1/2 x 14-15/16 -7/8 x 15-7/8	White Greystone White Black 33 12-1/16 x 7-11/16 x 12-1/16 19-1/4 x 10-13/16 x 13-9/16
Door color Weights & Dimensions Approx. shipping wt. (lbs.) Cavity WxHxD (in inches) Exterior† Power/Ratings 2450 Frequency (MHz) Electric Watts	Greystone White Black 64 14-1/2 x 10-1/8 x 14-1/2 22-1/4 x 14-7/8 x 19-7/8	White Bisque Greystone Stainless Steel White Bisque Black 48 17-1/16 x 9-3/4 x 18-3/8 23-7/8 x 13-1	White Black 48 17-1/16 x 10-3/8 x 18-3/8 1/2 x 18-13/16 ■ 1550	White Black 50 16-1/2 x 9-23 23-21/32 x 13-	Almond Greystone White Almond Black 50 3/32 x 16-27/32 -5/16 x 18-5/16	White Black 42 14-3/4 x 21-7/8 x 12- 1550	### Greystone White Black 42 9-1/4 x 16 5/8 x 17-1/4 ■ 1550	White Black 43 13-11/16 x 8- 20-1/2 x 11-	White Greystone White Black 39 1/2 x 14-15/16 -7/8 x 15-7/8	White Greystone White Black 33 12-1/16 x 7-11/16 x 12-1/16 19-1/4 x 10-13/16 x 13-9/16
	Greystone White Black 64 14-1/2 x 10-1/8 x 14-1/2 22-1/4 x 14-7/8 x 19-7/8	White Bisque Greystone Stainless Steel White Bisque Black 48 17-1/16 x 9-3/4 x 18-3/8 23-7/8 x 13-1	White Black 48 17-1/16 x 10-3/8 x 18-3/8 1/2 x 18-13/16 ■ 1550	White Black 50 16-1/2 x 9-23 23-21/32 x 13-	Almond Greystone White Almond Black 50 3/32 x 16-27/32 -5/16 x 18-5/16	White Black 42 14-3/4 x 21-7/8 x 12- 1550	### Greystone White Black 42 9-1/4 x 16 5/8 x 17-1/4 ■ 1550	White Black 43 13-11/16 x 8- 20-1/2 x 11-	White Greystone White Black 39 1/2 x 14-15/16 -7/8 x 15-7/8	White Greystone White Black 33 12-1/16 x 7-11/16 x 12-1/16 19-1/4 x 10-13/16 x 13-9/16
Door color Weights & Dimensions Approx. shipping wt. (lbs.) Cavity WxHxD (in inches) Exterior† Power/Ratings 2450 Frequency (MHz) Electric Watts input @ 120V Amperage Accessories Optional built-in kit Optional hanging kit Warranty	Greystone White Black 64 14-1/2 x 10-1/8 x 14-1/2 22-1/4 x 14-7/8 x 19-7/8	White Bisque Greystone Stainless Steel White Bisque Black 48 17-1/16 x 9-3/4 x 18-3/8 23-7/8 x 13-1 ■ 1550 13.6 JX1830SB/ JX1827SB JX1830WB/ JX1827WB JX1830CB/ JX1827CB JX1830BB/ JX1827CB JX1830BB/ JX1827BB	White Black 48 17-1/16 x 10-3/8 x 18-3/8 1/2 x 18-13/16 ■ 1550 13.6 JX1830SB/ JX1830WB/ JX1827SB JX1830WB/ JX1827WB JX1830WB/ JX1827BB	White Black 50 16-1/2 x 9-23 23-21/32 x 13- 1500 13.0 JX1530MWW/ JX1527MWW JX1530MBW/ JX1527MBW	Almond Greystone White Almond Black 50 //32 x 16-27/32 -5/16 x 18-5/16 1500 13.0 JX1530MAW/ JX1527MAW JX1530MBW/ JX1530MBW/ JX1527MBW	White Black 42 14-3/4 x 21-7/8 x 12- 1550 13.3	White Black 42 9-1/4 x 16 5/8 x 17-1/4	White Black 43 13-11/16 x 8- 20-1/2 x 11- 1500 13.0	White Greystone White Black 39 1/2 x 14-15/16 -7/8 x 15-7/8 1500 13.0	White Greystone White Black 33 12-1/16 x 7-11/16 x 12-1/16 19-1/4 x 10-13/16 x 13-9/16 1150 10.5
Door color Weights & Dimensions Approx. shipping wt. (lbs.) Cavity WxHxD (in inches) Exterior† Power/Ratings 2450 Frequency (MHz) Electric Watts input @ 120V Amperage Accessories Optional built-in kit Optional hanging kit Warranty Full One-Year Warranty**	Greystone White Black 64 14-1/2 x 10-1/8 x 14-1/2 22-1/4 x 14-7/8 x 19-7/8 1500 14.0 JX1330MWV/ JX1327MWV JX1330MBV/	White Bisque Greystone Stainless Steel White Bisque Black 48 17-1/16 x 9-3/4 x 18-3/8 23-7/8 x 13-1 ■ JX1830SB/ JX1827SB JX1830WB/ JX1827WB JX1830CB/ JX1827CB JX1830BB/	White Black 48 17-1/16 x 10-3/8 x 18-3/8 1/2 x 18-13/16 ■ 1550 13.6 JX1830SB/ JX1827SB JX1830WB/ JX1827WB JX1830BB/	Mhite Black 50 16-1/2 x 9-23 23-21/32 x 13- 1500 13.0 JX1530MWW/ JX1527MWW JX1530MBW/	Almond Greystone White Almond Black 50 3/32 x 16-27/32 -5/16 x 18-5/16 1500 13.0 JX1530MAW/ JX1527MAW/ JX1527MAW/ JX1527MWW/ JX1527MWW/ JX1530MBW/	White Black 42 14-3/4 x 21-7/8 x 12- 1550	### Greystone White Black 42 9-1/4 x 16 5/8 x 17-1/4 ■ 1550	White Black 43 13-11/16 x 8- 20-1/2 x 11-	White Greystone White Black 39 1/2 x 14-15/16 -7/8 x 15-7/8	White Greystone White Black 33 12-1/16 x 7-11/16 x 12-1/16 19-1/4 x 10-13/16 x 13-9/16 • 1150 10.5
Door color Weights & Dimensions Approx. shipping wt. (lbs.) Cavity WxHxD (in inches) Exterior† Power/Ratings 2450 Frequency (MHz) Electric Watts input @ 120V Amperage Accessories Optional built-in kit Optional hanging kit Warranty	Greystone White Black 64 14-1/2 x 10-1/8 x 14-1/2 22-1/4 x 14-7/8 x 19-7/8	White Bisque Greystone Stainless Steel White Bisque Black 48 17-1/16 x 9-3/4 x 18-3/8 23-7/8 x 13-1 ■ 1550 13.6 JX1830SB/ JX1827SB JX1830WB/ JX1827WB JX1830CB/ JX1827CB JX1830BB/ JX1827CB JX1830BB/ JX1827BB	White Black 48 17-1/16 x 10-3/8 x 18-3/8 1/2 x 18-13/16 ■ 1550 13.6 JX1830SB/ JX1830WB/ JX1827SB JX1830WB/ JX1827WB JX1830WB/ JX1827BB	White Black 50 16-1/2 x 9-23 23-21/32 x 13- 1500 13.0 JX1530MWW/ JX1527MWW JX1530MBW/ JX1527MBW	Almond Greystone White Almond Black 50 //32 x 16-27/32 -5/16 x 18-5/16 1500 13.0 JX1530MAW/ JX1527MAW JX1530MBW/ JX1530MBW/ JX1527MBW	White Black 42 14-3/4 x 21-7/8 x 12- 1550 13.3	White Black 42 9-1/4 x 16 5/8 x 17-1/4	White Black 43 13-11/16 x 8- 20-1/2 x 11- 1500 13.0	White Greystone White Black 39 1/2 x 14-15/16 -7/8 x 15-7/8 1500 13.0	White Greystone White Black 33 12-1/16 x 7-11/16 x 12-1/16 19-1/4 x 10-13/16 x 13-9/16 1150 10.5

^{*}SS = Stainless Steel, WW = White on white, CC = Bisque, AA = Almond on almond, BB = Black on black.

**See written warranty for details.

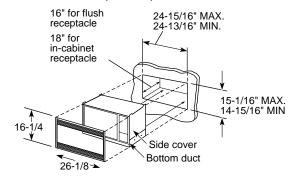
†Exterior dimensions: height includes feet.

Spacemaker II[™] Microwaves

		GE Profile™		GE	
		JEM31SA	<u>JEM31WA</u> JEM31GA	JEM25WY	JEM25GY
Capacity					
Oven cavity (cu. f	t)	.9	.9	.9	.9
Features	.,	.,	.,	. /	.,
Watts (IEC-705 To	act Dracadura)	800	800	800	800
Electronic Touch		•	•	•	•
Scrolling Display		 	-	•	_
Electronic digital		-		•	•
Beverage	display Wiclock	Sensor	Sensor	•	•
Deverage		Chicken/Fish	Chicken/Fish		_
		Potato	Potato		
Cook		Vegetable Sensor	Vegetable Sensor	•	•
Popcorn		Sensor	Sensor	•	•
Reheat		Sensor	Sensor	•	•
Snacks				•	•
Express Cook		•	•	•	•
Instant On Contro	ols	•	•	•	•
Time Cook I & II		•	•	•	•
Add 30 Seconds		•	•	•	•
Auto Defrost/Time	e Defrost	•	•	•	•
Power levels		10	10	10	10
Kitchen timer		Timer On/Off	Timer On/Off	99-M./99-S.	99-M./99-S.
Beeper Volume		•	•		
Sound On/Off				•	•
Cooking Complete	e Reminder	•	•	•	•
Delay Start/Remir	nder	•	•	•	•
Child Lock Out		•	•	•	•
Appearance					
			ww		
Color appearance	*	SS	BB	WW	BB
			<u>White</u>		
Door color		Stainless Steel	Black	White	Black
			<u>White</u>		_
Case color		Stainless Steel	Greystone	White	Greystone
Weights & Dime					
Approx. shipping	wt. (lbs.)	41	41	41	41
WxHxD	Cavity	←	16-1/2 x 7-7	7/16 x 11-1/4	
(in inches)	Exterior † †	←	- 23-25/32 x 11-	-3/16 x 12-9/32	
Power/Ratings					
2450 Frequency (MHz)	•	•	•	•
Electrical input	Watts	1300	1300	1300	1300
@ 120V	Amperage	11.5	11.5	11.5	11.5
Accessories					
Hanging kit					
(Pub. No. 4-A019)**	Optional	Optional	Optional	Optional
			JX827WN/		JX827BN/
Optional built-in k	it	JX827SS	JX827BN	JX827WN	JX827SS
Warranty					
Full One-Year Wa	rranty†	In-Home	In-Home	Carry-In	Carry-In
Nine-Year Magne	tron Warranty†				
(10 years total)		Limited	Limited	Limited	Limited

^{*}SS = Stainless Steel, WW = White on white, BB = Black on black.

Cut-Out Dimensions (in inches)



Accessory Trim Kits for .9 Microwave Ovens (Available at additional cost)

For a custom built-in appearance, this kit allows built-in installation of the Spacemaker II™ microwave oven into a wall or cabinet alone, and is U.L.-approved for installation over a GE single electric wall oven. This kit should not be installed over a gas wall oven.

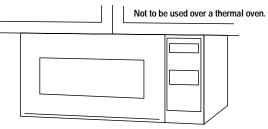
JX827BN—JEM31GA/JEM25GY, JX827WN—JEM31WA/JEM25WY JX827SS—JEM31SA/JEM31GA/JEM25GY

Countertop/Compact/Subcompact Microwaves

		GE			
		JE710BA	<u>JE835WW</u> JE635WW	<u>JE520WC</u> JE520BW	<u>JE510WC</u> JE510BW
Capacity					
Oven cavity (cu. ft	i.)	.7	<u>.8</u> .6	.5	.5
Features					
			800		
Watts (IEC-705 Te		600	600	600	600
Electronic Touch (•		
Electronic digital of	display				
w/clock (LED)			•	•	
Mechanical Dial		•			•
Beverage Pad			•		
Popcorn Pad			•		
Frozen Pizza Pad			•		
Dinner Plate Pad			•		
Baked Potato Pad			•		
Vegetables Pad			•		
Soup Pad					
Instant On Contro	le .		•		
Time Cook	13	15 Min.	•	•	15 Min.
Auto Defrost		15 IVIIII.	•		15 IVIIII.
Time Defrost			•	•	
Power levels		1	10	10	1
Turntable		•	•	•	•
Quick Set			•		_
Auto Start			•		
Child Lock Out			•		
Appearance		Disale	14/l-14-	Mile it - (Die -it	MAII-II- IDII
Door color		Black	White	White/Black	White/Black
Case color	•	Black	White	White/Black	White/Black
Weights & Dimer					
Approx. shipping	wt. (lbs.)	29	33	29	29
			12-5/8 x 8-1/2		
		11-7/8 x 7-5/8	x 13-3/16 11-3/8 x 7-7/8		
	Cavity	x 12-1/2	x 11-5/8	11-3/32 x 6-	-11/16 x 11-7/32
			19-1/2 x 11-3/8		
			x 15-1/8		
WxHxD			18-5/16 x 10-13/16		
(in inches)	Exterior †	19 x 11 x 12-7/8	13-7/8	18-5/32 x 9-19	9/32 x 12-11/16
Power/Ratings					
2450 Frequency (I		•	•	•	•
Electrical input	Watts	910	1200/920	950	950
@ 120V	Amperage	8.5	10.5/8.0	8.5	8.5
Accessory					
Hanging kit (Pub. No. 4-A019))*	Optional		Optional	Optional
Warranty					
Full One-Year war	ranty**	Carry-In	Carry-In	Carry-In	Carry-In
Four-year Magneti		1	,	, ,	,
(Five years total)	,	 •	•	•	•

^{*}Pub. No. 4-A019 is available at additional cost.

Undercabinet Mounting Kit Pub. No. 4-A019 For Spacemaker II, Compact and Subcompact Microwave Oven Models (Available at additional cost)



Undercabinet Installation

Install Spacemaker II," Compact and Subcompact microwave ovens in just a few easy steps with the mounting template, which provides all the necessary measurements.* These microwave ovens can be installed on practically any wood or metal cabinets.
*Installation may vary depending on cabinets.

Note: 120V, 60-cycle, grounded power receptacle location optional on back within cabinet opening.

This information is not intended to be used for installing unit described. Before installing, consult installation instructions packed with product/kit for current dimensional data.

^{**}Pub. No. 4-A019 is available at additional cost.

[†]See written warranty for details. †Exterior dimensions: height includes feet.

^{**}See written warranty for details.

[†]Exterior dimensions: height includes feet.

Accessory Trim Kits

Optional Accessory Trim Kits for 1.3 GE Profile Performance™ Microwave Ovens (Available at additional cost)

For a custom built-in appearance, these kits allow built-in installation of the 1.3 countertop microwave oven into a wall or cabinet alone and are U.L.-approved for installation over a GE single electric wall oven. These kits should not be installed over a gas wall oven.

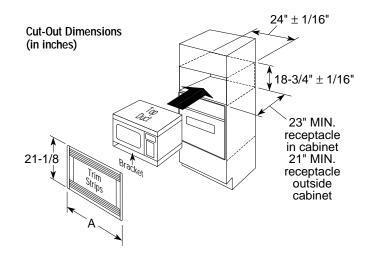
Note: 120V, 60-cycle, grounded power receptacle location optional on back within cabinet opening.

30" Deluxe Accessory Trim Kits JX1330MBV—Black JX1330MWV—White

		30" Deluxe		
Model	"A"	Accessory Trim Kit		
JE1390GA	29-3/4"	JX1330MBV		
JE1390WA	29-3/4"	JX1330MWV		

27" Deluxe Accessory Trim Kits JX1327MBV—Black JX1327MWV—White

		27" Deluxe
Model	"A"	Accessory Trim Kit
JE1390GA	26-3/4"	JX1327MBV
JE1390WA	26-3/4"	JX1327MWV



Optional Accessory Trim Kits for 1.6 GE Profile™ and GE Microwave Ovens (Available at additional cost)

For a custom built-in appearance, these kits allow built-in installation of the 1.6 countertop microwave oven into a wall or cabinet alone and are U.L.-approved for installation over a GE single electric wall oven. These kits should not be installed over a gas wall oven.

30" Deluxe Accessory Trim Kits

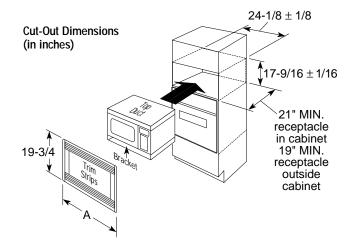
JX1530MBW—30" Black JX1530MWW—30" White JX1530MAW—30" Almond

		30" Deluxe
Model	"A"	Accessory Trim Kit
JE1660WB	29-3/4"	JX1530MWW
JE1660GB	29-3/4"	JX1530MBW
JE1640WB	29-3/4"	JX1530MWW
JE1640GB	29-3/4"	JX1530MBW
JE1640AB	29-3/4"	JX1530MAW

27" Deluxe Accessory Trim Kits

JX1527MBW—27" Black JX1527MWW—27" White JX1527MAW—27" Almond

	_	27" Deluxe
Model	"A"	Accessory Trim Kit
JE1660WB	26-3/4"	JX1527MWW
JE1660GB	26-3/4"	JX1527MBW
JE1640WB	26-3/4"	JX1527MWW
JE1640GB	26-3/4"	JX1527MBW
JE1640AB	26-3/4"	JX1527MAW



Optional Accessory Trim Kits for 1.8 GE Profile™ and GE Microwave Ovens (Available at additional cost)

For a custom built-in appearance, these kits allow built-in installation of the 1.8 countertop microwave oven into a wall or cabinet alone and are U.L.-approved for installation over a GE single electric wall oven. These kits should not be installed over a gas wall oven.

30" Deluxe Accessory Trim Kits

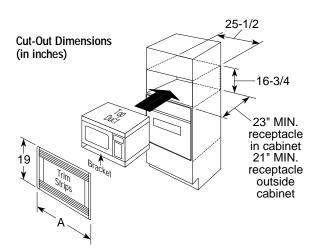
JX1830SB—30" Stainless Steel JX1830BB—30" Black JX1830WB—30" White JX1830CB—30" Bisque

Model	"Δ"	30" Deluxe Accessory Trim Kit
JE1860SB	29-3/4"	JX1830SB
JE1860GB	29-3/4"	JX1830BB
JE1860WB	29-3/4"	JX1830WB
JE1860CB	29-3/4"	JX1830CB
JE1840WB	29-3/4"	JX1830WB
JE1840GB	29-3/4"	JX1830BB

27" Deluxe Accessory Trim Kits

JX1827SB—27" Stainless Steel JX1827BB—27" Black JX1827WB—27" White JX1827CB—27" Bisque

		27" Deluxe
Model	"A"	Accessory Trim Kit
JE1860SB	26-7/8"	JX1827SB
JE1860GB	26-7/8"	JX1827BB
JE1860WB	26-7/8"	JX1827WB
JE1860CB	26-7/8"	JX1827CB
JE1840WB	26-7/8"	JX1827WB
JE1840GB	26-7/8"	JX1827BB



GE has a microwave for every kitchen.



Microwave Wall Ovens

For more room in the kitchen and a true built-in look, GE offers the microwave wall oven. A Profile Performance™ stainless steel convection model was introduced last fall. All microwave wall ovens are available in 27" and 30" applications.



Spacemaker™ Over-The-Range Microwave Ovens

These microwaves complete your cooking center – and make the most of your time and kitchen space. The built-in vent helps keep the kitchen free of smoke and odors, and eliminates the need for a hood vent.



Countertop Microwave Ovens

GE's countertop microwave ovens complete any kitchen. Build them into a wall, hang them from a cabinet or set them on a shelf! These microwave ovens offer the conveniences today's consumers want – colors, sizes and feature choices.

Industry Leading Service Support From —



America's
#1
Preferred
Appliance
Brand

GE is the appliance brand most often mentioned among the brands rated as offering the best products and services in America.*

*Source: Louis Harris Poll - 1999

The GE Answer Center® Information Service 800.626.2000. Questions? Call any time.

Before or after you buy any GE product, ask us about the features, product comparisons, pricing and where to find it. Call us any time. We never close.

GE Genuine Parts 800.626.2002. Enhance, upgrade or fix it. Check out our accessories!

Accessories can make great GE products even better. Replacement parts for GE and most other brands, too. Fast delivery, convenient, direct.

GE Appliance Service 800.432.2737 (800.GE.CARES)

If you ever need product service, we'll come where and when you want – at your convenience. We're the largest manufacturer-owned service organization in the appliance industry. Same or next day service in most cases. Buy with confidence from GE.

Visit us at www.geappliances.com



GE Appliances