

SPECIFICATIONS

| Overall Width | 29 13/16" (75.7 cm) |
|-------------------------------------|---|
| Overall Height | 28 7/16" (72.2 cm) |
| Overall Depth | 29 3/8" (74.6 cm) |
| Overall Oven Interior Capacity | 1.45 cu. ft. |
| Oven Interior Dimensions (W x D) | 19.38" x 17.88" (49.2 x 45.4 cm) |
| Minimum Cabinet Width | 30" (76.2 cm) |
| Minimum Cabinet Depth | 23" (58.4 cm) |
| Minimum Base Support | 200 lbs. (90 kg) |
| Cutout Width | 28 1/2" (72.4 cm) Min 28 5/8" (72.7 cm) Max |
| Cutout Height | 18 3/8" (46.6 cm) Min 18 7/16" (46.8 cm) Max |
| Cutout Depth | 23" (58.4 cm) Min |
| Volts/Hertz/Amps | 240/208 V AC, 60 Hz, 50A |
| Conduit Length | 43" |
| Electrical Rating | 10.4 kW at 208V 12.0 kW at 240V |
| Shipping Weight | 275 lbs. (124.7 kg) |
| | |

ATTENTION ELECTRICIAN:

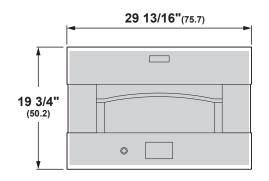
A 240/208V, 60Hz, 50 Amp circuit is required. An individual properly grounded branch circuit or circuit breaker is required. Hardware junction box is required for built-in product.

This hearth oven is intended for indoor installation only.

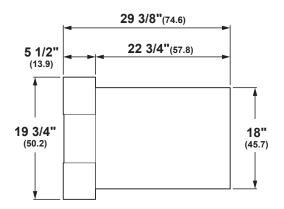
ELEVATE EVERYTHING

MONOGRAM

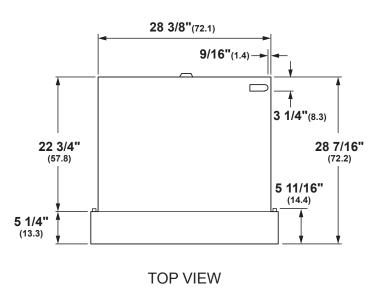
OVERALL DIMENSIONS



FRONT VIEW

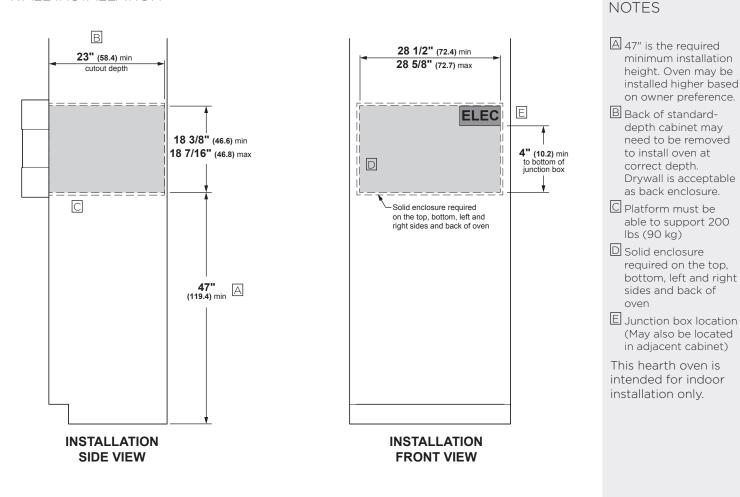






Dimensions in parentheses are in centimeters unless otherwise noted. Actual product dimensions may vary due to manufacturing tolerances.

WALL INSTALLATION

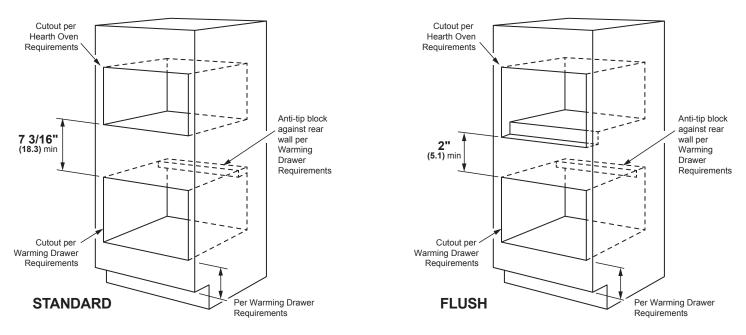


For more details, refer to the installation instructions for this product on Monogram.com. Dimensions in parentheses are in centimeters unless otherwise noted.

ELEVATE EVERYTHING



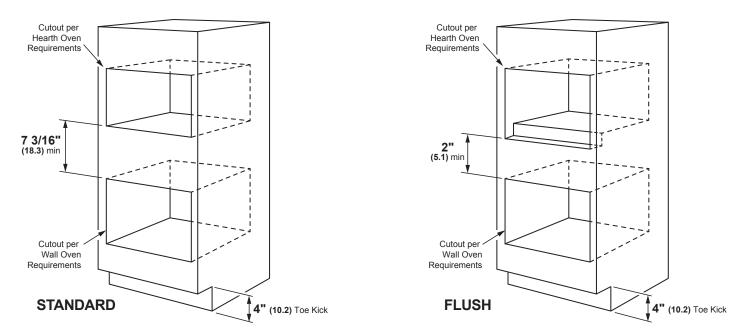
INSTALLATION OVER A WARMING DRAWER



NOTE: Refer to label for approved models that can be installed below the oven

INSTALLATION WALL OVEN

NOTE: Refer to label for approved models that can be installed below the oven



For more details, refer to the installation instructions for this product on Monogram.com. Dimensions in parentheses are in centimeters unless otherwise noted.

ELEVATE EVERYTHING



HANDCRAFTED LUXURY

Can be found in every aspect of the design, from the brushed stainless exterior to the simple touch controls

BRICK OVEN PERFORMANCE

Each electric hearth oven is handcrafted to capture the performance of a wood-fired brick oven and perfectly prepare Neapolitan-style pizzas, soft artisanal bread or a whole roasted branzino

ELECTRIC HEATING ZONES Combine the crisping performance of traditional coal- and wood-burning hearth ovens with the precision and ease of a luxury appliance

CAPACITIVE TOUCH LCD CONTROLS Allow for easy selection of preset cooking options

BUILT-IN INSTALLATION Is made possible with a 30"-width cabinet cutout

INTEGRATED OVEN VENTILATION SYSTEM Allows for simple installation, with no additional ductwork required

This hearth oven is intended for indoor installation only







ELEVATE EVERYTHING



