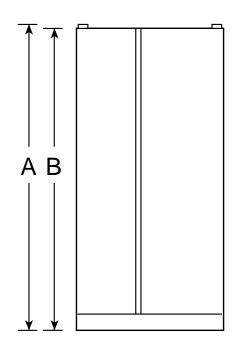
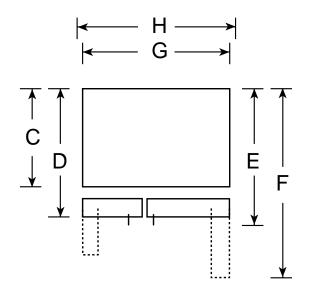


### **GE Appliances**

## GSS25JEM - GE 24.9 Cu. Ft. Side-By-Side Refrigerator with Dispenser

## **Dimensions (in inches)**





| _                     |  |          |
|-----------------------|--|----------|
| Overall<br>Dimensions | Height with hinge (in.) A                                | 69-3/4   |
|                       | Height without hinge (in.) <b>B</b>                      | 68-3/4   |
|                       | Depth without Doors (in.) <b>C</b>                       | 28       |
|                       | Depth with Doors (in.) <b>D</b>                          | 30-3/4   |
|                       | Depth plus Handle with Doors Closed (in.) <b>E</b>       | 33       |
|                       | Depth with Doors open 90° (in.) <b>F</b>                 | 48-13/16 |
|                       | Width with Doors Closed (in.) <b>G</b>                   | 35-3/4   |
|                       | Width with Doors open 90° Less Door Handle(in.) <b>H</b> | 35-3/4   |
| Air<br>Clearances     | Each side (in.)  | 1/8      |
|                       | Top (in.)  | 1        |
|                       | Back (in.)   | 1        |

**Note:** Add 9/16" for water hook-up. Hook-up fits in 5/8" back air clearance when calculating installation depth.

If installed against a wall, allow clearance of 11-1/4" on freezer side to remove bin.

To remove fresh food pans, remove door bins.

Clearance required to remove fresh food full-size pan without disassembling: 13-5/8" (25 cu. ft.)

For Built-In Appearance allow height space of 69-3/4".

Plus, allow additional space for any necessary leveling adjustments.

For answers to your Monogram,® GE Profile™ or GE appliance questions, visit our website at WWW.GEAppliances.com or call GE Answer Center® service, 800.626.2000.

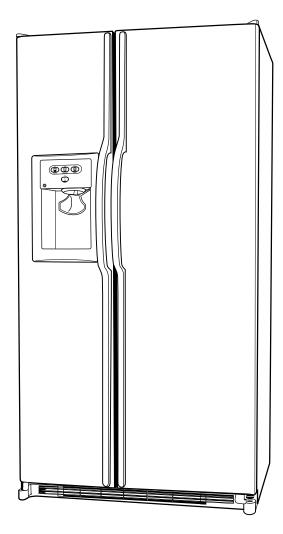


Total volume and shelf area are calculated by the Association of Home Appliance Manufacturers' standards.





# GSS25JEM - GE 24.9 Cu. Ft. Side-By-Side Refrigerator with Dispenser



### **Features and Benefits**

- 24.9 cu. ft. Capacity (Fresh Food 15.33 cu. ft. / Freezer 9.53 cu. ft.)
- Upfront Electronic Temperature Controls
- FrostGuard<sup>™</sup> Technology
- LightTouch! Dispenser Delivers Water, Cubed and Grushed Ice Through the Door
- NeverClean<sup>™</sup> Condensor
- 3 Adjustable Glass Fresh Food Cabinet Shelves
- Adjustable Temerature Deli Pan
- Sealed Vegetable/Fruit Crisper
- 4 Modular Fresh Food Door Bins (2 Adjustable; 3 with Gallon Storage)
- Electronic Icemaker
- Deluxe Quiet Design
- Model GSS25JEMWW White on white
- Model GSS25JEMCC Bisque