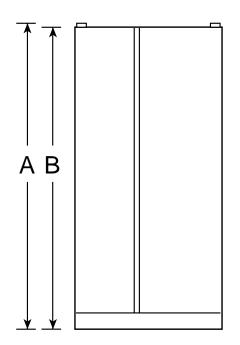
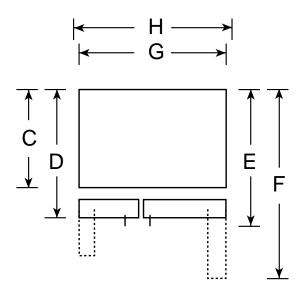


GE Appliances

GSS20IBP – GE 19.8 Cu. Ft. Side-By-Side Refrigerator

Dimensions (in inches)





Overall Dimensions	Height to top of hinge (in.) A	67-1/2
	Height to top of case (in.) B	66-1/2
	Case depth without door (in.) C †	28
	Case depth less door handle (in.) D [†]	31-1/4
	Case depth with door handle (in.) E [†]	33-9/16
	Depth with fresh food door open 90° (in.) F	47-3/8
	Width (in.) G	31-1/2
	Width with door open 90° less door handle (in.) H	31-5/8
Air Clearances	Each side (in.)	1/8
	Top (in.)	1
	Back (in.)	1
		<u> </u>

tWater hook-up fits in back air clearance when calculating installation depth. If installed against a wall, allow clearance of 10-3/4" on freezer side to remove bin.

Clearance required to remove fresh food full-size pan without disassembling is 13-1/2".

Allow additional space for any necessary leveling adjustments.



Total volume and shelf area are calculated by the Association of Home Appliance Manufacturers' standards



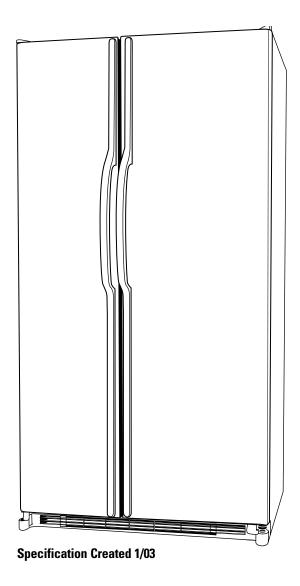


For answers to your Monogram,® GE Profile™ or GE appliance questions, visit our website at GEAppliance.com or call GE Answer Center® service, 800.626.2000.



GE Appliances

GSS20IBP – **GE 19.8 Cu. Ft. Side-By-Side Refrigerator**



Features and Benefits

- Upfront Temperature Controls Are positioned up front, close at hand, for maximum convenience and ease of use.
- Adjustable Glass Shelves Provides easy, convenient access to food, water and ice.
- Sealed Crisper Helps preserve fruits and vegetables.
- Sealed Deli Pan Provides convenient storage for cheeses and luncheon meats.
- Adjustable Gallon Door Bins Make room for milk and other gallon-size containers.
- FrostGuard™ Technology Reduces freezer burn, so foods retain their texture and flavor.
- Deluxe Quiet Design Significantly reduces operating noise
- Model GSS20IBPWW White on white
- Model GSS20IBPCC Bisque on bisque