## Café<sup>™</sup> 30" Built-In Single Electric Convection Wall Oven

CTS70DM2NS5



DISTINCT BY DESIGN™











#### **FEATURES & BENEFITS**

Precision is the name of your cooking game - Confidently try new recipes and perfectly execute your favorites, using a smart system that automatically tracks progress, modifies temperatures and adjusts cook times

Brighten up life in the kitchen - Easily navigate wall oven settings using a stunning full color display that adds an unexpected touch of style to your kitchen

The perfect bake is now perfectly easy - Achieve unrivaled performance with the only system that delivers top-down true convection for consistent results on special occasion favorites like roasts, chicken, turkey and more

No preheat, no hassle - Save time with a variety of precision cooking modes that eliminate the need for preheating

Fried taste. Crisp texture. Less oil. - Make your favorite "fried" foods healthy, thanks to a mode that crisps without using oil for frying

Enjoy convenient temperature control from anywhere - Preheat while running errands or change oven temperatures while doing yard work with the Cafe Appliances Kitchen app

The oven rack that handles it all - Easily remove heavy dishes with a roller rack that is specially designed to glide smoothly and stay in the oven during the self-clean cycle, so you never have to handle cumbersome racks again

The perfect fit you've always dreamed of - When you're updating your kitchen, attention to detail is a priority. That's why Café wall ovens are guaranteed for an exact fit or Café Appliances will pay up to \$300 toward modifications.

#### **APPEARANCE**

Color Appearance	Platinum
Oven Door Features	Big View Oven Window
Handle	Café Minimal Style; Brushed Stainless
	Above Warming Drawer; Undercounter; Under
	Cooktop; Side-by-Side; Under Built-In Advantium
Installation	Under Built-In Microwave

#### **FEATURES**

Configuration	Single Oven	
Cooking System	True European Convection with Direct Air	
Oven Cleaning Type	Self-Clean with Steam Clean Option	
Cleaning Time	Variable with Delay Clean Option	
Oven Cooking Modes	Convection Bake; Convection bake Multi-Rack; Convection Broil Hi/Lo; Convection Roast; Thermal Bake; Thermal Broil Hi/Lo; Hot-Air Frying; Keep Warm; Proof; Precision Cooking Modes; Scan-to-Cook	
Self-Clean Oven Door Lock	Automatic	
Control Type	7" Full-Color Touch LCD Screen	
Oven Features	10-Pass Bake Element; 10-Pass Dual Broil Element; Closed Door Broiling	
Oven Rack Features	1 Never Scrub Roller Rack; 1 Never Scrub Flat Rack; 6 Embossed Rack Positions	
Oven Control Features	12-Hour Shut-Off Capability; Audible Preheat Signal; Auto Recipe Conversion; C° or F° Programmable; Certified Sabbath Mode; Control Lock Capability; Cook Time; Delay Time; Electronic Clock & Kitchen Timer; Temperature Probe	
WiFi Connect	Built-In	
Connected Capabilities	Amazon Alexa; The Google Assistant; IFTTT; Nest; Drop; Innit	
Cooking Technology	Convection	
Oven Interior	2 Halogen Interior Oven Lights; Black Gloss Finish; Hidden Bake	

#### **CAPACITY**

Total Capacity (cubic feet)	5.0 cu ft
Total Capacity (Cubic leet)	3.0 cu it

#### POWER / RATINGS

Amp Rating at 208V	20
Amp Rating at 240V	20
Bake Wattage	2850W
Broiler Wattage	4300W
Convection Wattage	2400W
KW Rating at 208V	3.4
KW Rating at 240V	4.5

#### **WEIGHTS & DIMENSIONS**

Approximate Shipping Weight	177 lb
Net Weight	161 lb
Overall Height	28-5/8 in
Overall Width	29-3/4 in
Overall Depth	26-3/4 in
Cabinet Width	30 in
Cutout Dimensions (w x h x d) (in.)	28-5/8 x 27-5/16 x 23-1/2
Oven Interior Dimensions (W x H x D) (in.)	25 x 17-3/8 x 20-1/4

#### OPTIONAL ACCESSORIES

OI HOME MCCESSORIES	
30" Never Scrub Roller Rack	UXWORXR30
Large Broiler Pan	WB48X10056
60" Replacement Electrical Conduit	WB18T10581
72" Replacement Electrical Conduit	WB18T10578

### Café<sup>™</sup> 30" Built-In Single Electric Convection Wall Oven

CTS70DM2NS5

# CAFÉ

DISTINCT BY DESIGN"

#### WARRANTY

Parts warranty	Limited 1-year entire appliance
Labor warranty	Limited 1-year entire appliance
Warranty notes	See written warranty for full details

#### **DIMENSIONS AND INSTALLATION INFORMATION**

Single wall ovens are NOT approved for stacking above or below another single wall oven.

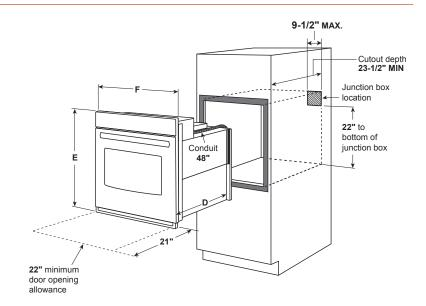
Wall coverings, countertops and cabinets surrounding the wall oven must be able to withstand a temperature of up to 200°F (94°C).

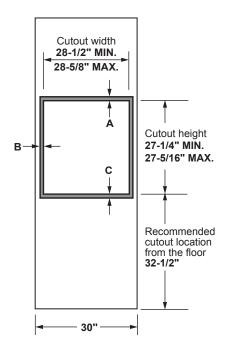
If the cabinet in which the wall oven is installed does not have a solid bottom, two braces or runners must be installed to support the weight of the oven. The runners and braces must support up to 220 lbs (99 kg).

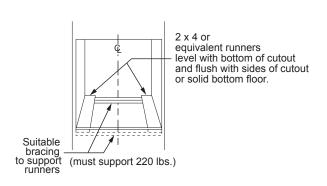
Door handle protrudes 3" from door face. Cabinets and drawers on adjacent  $45^\circ$  and  $90^\circ$  walls should be placed to avoid interference with the handle.

**ATTENTION INSTALLER:** Electric wall ovens are NOT approved for installation with a plug and receptacle. They must be hard wired into an approved junction box

**IMPORTANT:** Before installing, consult installation instructions packed with product for current dimensional data.







Cabinet	30"
A - Overlap of oven at top of cutout	1-1/4"
B - Overlap of oven other side of edge of cutout	3/4"
C - Overlap of oven at bottom of cutout	1-1/4"
Oven	
D - Install depth	23-1/2"
E - Overall height with trim	28-5/8"
F - Overall width	29-3/4"

Dimension and installation information are shown in inches.

### Café<sup>™</sup> 30" Built-In Single Electric Convection Wall Oven

CTS70DM2NS5



#### DIMENSIONS AND INSTALLATION INFORMATION

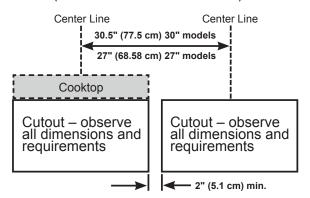
30" Single electric wall ovens are approved for installation below a countertop, and below certain gas and electric cooktops. Refer to the Approved Combinations Matrix available at cafeappliances.com for specific information.

30" Single electric wall ovens are approved for installation above 27" and 30" warming drawers.

**ATTENTION INSTALLER:** Electric wall ovens are NOT approved for installation with a plug and receptacle. They must be hard wired into an approved junction box.

**IMPORTANT:** Before installing, consult installation instructions packed with ALL products for current dimensional and combination data.

### SIDE-BY-SIDE INSTALLATION (TWO OVENS IN SEPARATE CUTOUTS)



**NOTE:** One cooktop may be centered over either oven in the side-by-side installation.

#### **INSTALLATION BELOW A COOKTOP**

#### 2 1/2" min. (6.4 cm) **IMPORTANT:** Cooktop Maintain a minimum distance of 31 1/4" from the top surface 31 1/4" min. (79.4 cm) ° of the countertop to the wall oven platform to ensure Wall Oven that the cooktop and **UNDERCOUNTER INSTALLATION** wall oven do not interfere with each Gas or Electric Cooktops May Be Installed Over This Oven. See Cooktop Installation Instructions for Cutout Size. See Label on Top of Oven for Approved Models. other (see picture). 240V/208V Junction Box Location (junction box may be in adjacent SIDE OVEN cabinet) Gas or Electric Connections for Gas 25" (63.5 cm) Cooktop Must be Located in an Adjacent Accessible Location to the Right Top and/or Side Fillers May Be Necessary if Unit is Positioned Between Existing Cabinets. Be Sure They Are Attached Securely, Since They Will Anchor the Oven 22" (55.9 cm) min. Above Support 36" (91.4 cm) in the Cabinet. Countertop Platform Height 3/4" (1.9 cm) Must Match Support Platform Toekick Height 24" (61 cm) MUST SUPPORT 220 lbs. (99 kg) FOR SINGLE OVENS 4" (10.2 cm) Toekick

Dimension and installation information are shown in inches.

# Café<sup>™</sup> 30" Built-In Single Electric Convection Wall Oven

CTS70DM2NS5



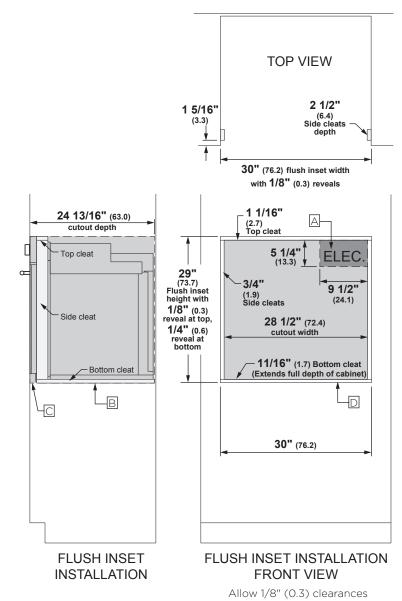
#### FLUSH INSET DIMENSIONS AND INSTALLATION INFORMATION

#### NOTES:

- A Junction Box location (may also be located in an adjacent cabinet.
- B Platform must be able to support 220 lbs (99 kg).
- Cabinet surfaces must be an appearance finished surface for flush installation.
- D Cleats may be visible and should be finished to match cabinetry.

**ATTENTION INSTALLER:** Electric wall ovens are NOT approved for installation with a plug and receptacle. They must be hard wired into an approved junction box.

**IMPORTANT:** Before installing, consult installation instructions packed with ALL products for current dimensional and combination data.



from side edges of oven door.

Dimension and installation information are shown in inches.